

OFFICE OF ENERGY INFRASTRUCTURE SAFETY

715 P Street, 20th Floor | Sacramento, CA 95814 916.902.6000 | www.energysafety.ca.gov

Caroline Thomas Jacobs, Director

TRANSMITTED VIA ELECTRONIC MAIL

March 23, 2022

Erik Takayesu
Vice President Asset Strategy and Planning
Southern California Edison
2244 Walnut Grove
Rosemead, CA 91770

NOV SCE EDC 20211117-01

NOTICE OF VIOLATION

Mr. Takayesu,

Pursuant to Government Code § 15475.1, the Office of Energy Infrastructure Safety (Energy Safety) has completed a compliance assessment of Southern California Edison (SCE) and determined the existence of one or more violations. In accordance with Government Code § 15475.2 and the California Code of Regulations, Title 14, Division 17 § 29302(b)(2), noncompliance with an approved wildfire mitigation plan (WMP) or any law, regulation, or guideline within Energy Safety's authority is considered a violation.

Edward Chavez and Energy Safety staff, conducted a walking inspection in the county of Ventura on November 17, 2021, and discovered the following violation(s):

Violation 1: Per SCE's Distribution Design Standards (DDS), Section DDS-10, page 10-82, "for the 336 (30/7) ACSR covered conductor, vibration dampers shall be installed on every span in both light loading and heavy loading areas," and SCE's Distribution Overhead Construction Standards (DOH), Section CC 190, page 1 of 11, vibration dampers are required when installing covered conductor. Poles numbered 382960E, 732562E, 4315280E, 1401817E, 1401818E, 1500596E, 2091458E, 1147448E, 4881031E, 1441491E, and 4434920E had covered conductor installed but failed to install vibration dampers. Energy Safety considers this violation for failure of adhering to protocol to be in the Minor risk category.



OFFICE OF ENERGY INFRASTRUCTURE SAFETY

715 P Street, 20th Floor | Sacramento, CA 95814 916.902.6000 | www.energysafety.ca.gov

Caroline Thomas Jacobs, Director

March 23, 2022

NOV SCE EDC 20211117-01

In accordance with the Energy Safety Compliance Process, outlined in Table 1 below are the correction timelines for identified violations relative to their risk category. Within 30 days from the issuance date of this notice of violation (NOV), April 22, 2022, advise Energy Safety of corrective actions taken or planned by SCE to remedy the above-identified violation(s) and prevent a recurrence. This response shall be filed in the Energy Safety e-Filing system under the 2021-NOV docket and the associated file name(s) must begin with the NOV identification number provided above.

Table 1 Energy Safety Violation Correction Timeline by Risk Category

Risk Category	Violation and defect correction timeline			
Severe	Immediate resolution			
	2 months (in HFTD Tier 3)			
Moderate	6 months (in HFTD Tier 2)			
	6 months (if relevant to worker safety; not in HFTD Tier 3)			
Minor	12 months or resolution scheduled in WMP update			

Pursuant to Government Code § 15475.4(b), this NOV is served electronically, and SCE may request a hearing to take public comment or present additional information. Per statute, the deadline to request a hearing is within 30 days from the issuance date of this NOV – April 22, 2022 If a petition for a hearing is not received by the deadline, then the determination and conditions set forth in this NOV become final.

Pursuant to Public Utilities Code § 8389(g), following receipt of SCE's response to this NOV and resolution of any disputes, this matter may be referred to the California Public Utilities Commission (CPUC) for its consideration of potential enforcement action, as the CPUC deems appropriate.

Sincerely,

Koko Tomassian

Compliance Program Manager Compliance Assurance Division

Office of Energy Infrastructure Safety

¹ https://efiling.energysafety.ca.gov/EFiling/DocketInformation.aspx?docketnumber=2021-NOV



OFFICE OF ENERGY INFRASTRUCTURE SAFETY

715 P Street, 20th Floor | Sacramento, CA 95814 916.902.6000 | www.energysafety.ca.gov

Caroline Thomas Jacobs, Director

March 23, 2022

NOV_SCE_EDC_ 20211117-01

Cc:

Elizabeth Leano, SCE Diana Gallegos, SCE Gary Chen, SCE Jonathon Chacon, SCE Johny Parker, SCE Melissa Semcer, Energy Safety Edward Chavez, Energy Safety



Table of Contents

١.	BACKGROUND	
	RESULTS	
Т	Table 1. Risk Category and Correction Timelines	2
Т	Fable 2. WMP Initiative Inspections	3
III.	DISCUSSION	2
IV.	CONCLUSION	
		Δ-1

Report Name: SCE_EDC_20211117-01

Date(s): November 17, 2021 Inspector: Edward Chavez

Utility: Southern California Edison

Attention: Erik Takayesu, Vice President Asset Strategy and Planning

I. BACKGROUND


While wildfires are a natural part of California's ecosystem, the "fire season" in California and throughout the West is beginning and finishing earlier and later each year. Climate change and drought are believed to be major contributors to this unsettling pattern. Utility-ignited wildfires are also a significant contributor to the wildfire risk in the Golden State, as this ignition cause category represents a disproportionate amount of the largest and most destructive fires in state history. Consequently, the Office of Energy Infrastructure Safety (Energy Safety) was established per the California Energy Infrastructure Safety Act (Government Code Sections 15470 – 15476) with the primary purpose of ensuring electrical corporations are reducing wildfire risk and complying with energy infrastructure safety measures. One such method for Energy Safety meeting its objective is to conduct detailed visual inspections of electrical infrastructure.

Inspections are carried out by Energy Safety's Compliance Division on a regular basis to verify the work performed by utilities, as reported in approved wildfire mitigation plans (WMPs) or subsequent filings, and assess general conditions of electrical infrastructure that may adversely impact an electrical corporation's wildfire risk. Accordingly, Energy Safety inspections are distinguished into two lines of effort. Inspections related to an electrical corporation's execution of its WMP initiatives is referred to as "WMP Initiative Inspections," findings of which are detailed in Table 2. Issues discovered during these inspections are categorized as violations and are accompanied by a notice of violation (NOV). In addition to assessing compliance with WMP initiatives, Energy Safety inspectors also visually assess the electrical infrastructure and surrounding vegetation to determine whether conditions are present that increase an electrical corporation's ignition and wildfire risk. These inspections are referred to as "General Wildfire Safety Inspections," and findings are detailed in Table 3 below. Issues discovered during these inspections are categorized as defects and are accompanied by a notice of defect (NOD).

This report details the findings of a recent Energy Safety inspection.

Section 15475.1. of the Government Code states that:

(a) The office may determine that a regulated entity is not in compliance with any matter under the authority of the office. If necessary, the office may undertake an investigation into whether the



regulated entity is non-compliant with its duties and responsibilities or has otherwise committed violations of any laws, regulations, or guidelines within the authority of the office.

(b) The office's primary objective is to ensure that regulated entities are reducing wildfire risk and complying with energy infrastructure safety measures as required by law.

On November 17, 2021, I performed a walking inspection of Southern California Edison (SCE) covered conductor installations, 2021 WMP initiative number 7.3.3.3.1 in the cities of Camarillo and Moorpark. I was accompanied by Energy Safety Utilities Engineers Anthony Trujillo, Ivan Garcia, and Environmental Scientist Gary Candellas. Detailed findings from this field inspection are laid out in Section II below.

II. RESULTS

In accordance with Energy Safety's Wildfire Mitigation Plan Compliance Process, violations and defects discovered by Energy Safety must be corrected in a timely manner. The timeline for corrective action is dependent on the risk category, location, and potential impact to worker safety of the violation or defect discovered. Risk categories range from severe to minor, and locational risks are determined with tier levels in the California Public Utility Commission's High Fire Threat District (HFTD) map. Table 1 below outlines violation and defect risk categories and their associated correction timelines. The correction timelines identified below apply to the results of both WMP initiative inspections as well as general wildfire safety inspections.

Table 1. Risk Category and Correction Timelines

Risk Category	Violation and defect correction timeline		
Severe	Immediate resolution		
	2 months (in HFTD Tier 3)		
Moderate	6 months (in HFTD Tier 2)		
	 6 months (if relevant to worker safety; not in HFTD Tier 3) 		
Minor	12 months or resolution scheduled in WMP update		

 Table 2.
 WMP Initiative Inspections

Item	Structure ID	HFTD	Initiative Number	Violation Type	Severity	Violation Description
1	382960E	Tier 3	7.3.3.3.1	Adherence to	Minor	Failure to install vibration dampers on a
				Protocol		span
2	732562E	Tier 3	7.3.3.3.1	Adherence to	Minor	Failure to install vibration dampers on a
				Protocol		span
3	4315280E	Tier 3	7.3.3.3.1	Adherence to	Minor	Failure to install vibration dampers on a
				Protocol		span
4	1401817E	Tier 3	7.3.3.3.1	Adherence to	Minor	Failure to install vibration dampers on a
				Protocol		span
5	1401818E	Tier 3	7.3.3.3.1	Adherence to	Minor	Failure to install vibration dampers on a
				Protocol		span
6	1500596E	Tier 3	7.3.3.3.1	Adherence to	Minor	Failure to install vibration dampers on a
				Protocol		span
7	2091458E	Tier 3	7.3.3.3.1	Adherence to	Minor	Failure to install vibration dampers on a
				Protocol		span
8	1147448E	Non-	7.3.3.3.1	Adherence to	Minor	Failure to install vibration dampers on a
		HFTD		Protocol		span
9	4881031E	Tier 2	7.3.3.3.1	Adherence to	Minor	Failure to install vibration dampers on a
				Protocol		span
10	1441491E	Tier 3	7.3.3.3.1	Adherence to	Minor	Failure to install vibration dampers on a
				Protocol		span
11	4434920E	Tier 3	7.3.3.3.4	Adherence to	Minor	Failure to install vibration dampers on a
				Protocol		span

III. DISCUSSION

In its 2021-Q2 quarterly data report (QDR) submission on August 1, 2021, SCE provided initiative data indicating that covered conductor installation projects (WMP initiative number 7.3.3.3.1) in Moorpark and Camarillo were completed. This QDR submission represented the reporting period of April through June (i.e., Q2) of 2021. Based on this information received from SCE, Energy Safety planned an inspection of select structures in these areas to assess the accuracy of SCE data, the completeness of SCE's work, and whether SCE followed its protocols for covered conductor installation.

Per SCE's Distribution Design Standards (DDS) and Distribution Overhead Construction Standards (DOH), when installing covered conductor, vibration dampers must also be installed.¹ Energy Safety staff found that vibration dampers were not installed at multiple structures where covered conductor was completed. The structures missing vibration dampers where covered conductor was installed are identified in Table 2 above. On November 19, 2021, SCE submitted a memo to Energy Safety titled, "Interim Deviation from Standards on Vibration Damper for Covered Conductor"² (hereafter, "Memo"). This Memo was dated August 18, 2021, and indicates that due to supply chain issues, SCE will suspend the installation of vibration dampers until December 31, 2021. In accordance with SCE's Q2 QDR submission, the covered conductor installations inspected by Energy Safety were completed prior to the issuance of the Memo. Also, SCE informed Energy Safety of this supply chain issue only after inspections commenced. Consequently, Energy Safety finds that SCE is still in violation of its protocols requiring the installation of vibration dampers as part of covered conductor installations.

IV. CONCLUSION

Pursuant to its objectives and statutory obligations, Energy Safety has completed the above referenced inspection and discovered violations and/or defects by Southern California Edison. Southern California Edison's required response to these non-compliances and options for hearing are detailed in the associated notice of violation and/or defect, respectively.

¹ DOH CC section 190; DDS section DDS-10, page 10-82


² Interim Deviation from Standards on Vibration Damper for Covered Conductor, See Appendix B

V. APPENDICES

APPENDIX A: Photo Log

Structure ID: 382960E

General Photo






Item1GImg1: Overall pole


Item1GImg2: Pole ID

Initiative Activity #1 Photo



Structure ID: 732562E

General Photo






Item2GImg1: Overall pole

Item2GImg2: Pole ID


Initiative Activity #1 Photo



Item2IA1Img1: Vibration dampers are missing

Structure ID: 4315280E

General Photo





Item3GImg1: Overall pole

Item3GImg2: Pole ID


Initiative Activity #1 Photo



Item3IA1Img1: Vibration dampers are missing

Structure ID: 1401817E

General Photo





Item4GImg1: Overall pole

Item4GImg2: Pole ID


Initiative Activity #1 Photo




Item4IA1Img1: Vibration dampers are missing

Structure ID: 1401818E

General Photo






Item5Glmg1: Overall pole

Item5GImg2: Pole ID


Initiative Activity #1 Photo



Item5IA1Img1: Vibration dampers are missing

Structure ID: 1500596E

General Photo





Item6GImg1: Overall pole

Item6GImg2: Pole ID

Initiative Activity #1 Photo



Item6IA1Img1: Vibration dampers are missing

Structure ID: 2091458E

General Photo



Initiative Activity #1 Photo



Structure ID: 1147448E

General Photo






Item8GImg1: Overall pole

Item8GImg2: Pole ID

Initiative Activity #1 Photo



Item8IA1Img1: One side vibration dampers installed


Structure ID: 1147444E

General Photo




Structure ID: 4881031E

General Photo




Initiative Activity #1 Photo



Item10IA1Img1: Vibration dampers are missing

Structure ID: 1441491E

General Photo




Item11GImg1: Overall pole




Item11GImg2: Pole ID

Initiative Activity #1 Photo




itemiliainigi. Vibration dampers are missing

Structure ID: 4434920E



Initiative Activity #1 Photo



Interim Deviation from Standards on Vibration Damper for Covered Conductor



8/18/2021 Ref. No. HL-1921

Interim Deviation from Standards on Vibration Damper for Covered Conductor

This Bulletin Supersedes HL-0821

Purpose

This Hotline Bulletin provides SCE, Contract Construction, and Quality Control Personnel guidance on the requirement for installation of vibration dampers due to the temporary shortage of vibration dampers. This deviation allows installation of covered conductor without dampers.

This deviation only applies if the work location does not have the required dampers to complete the installation and will be in effect until December 31, 2021; dampers are still required to be installed for the work locations that have inventory on hand.

Background

Installing vibration dampers on the covered conductor mitigates Aeolian vibration by protecting the covered conductor from abrasion and fatigue damage. The vibration damper standard was put into effect in October 2020 and is required for all covered conductors in light loading areas (elevation below 3,000 feet). Recently, SCE has been experiencing an acute shortage of Stockbridge Dampers (refer to Figure 1) for 336 ACSR Covered Conductor due to the high demand and supplier constraints. Additionally, the spiral vibration dampers (refer to Figure 2) for 1/0 ACSR, #2 Copper, and 2/0 Copper may be running low on stock.



Figure 1: Stockbridge Damper



Figure 2: Spiral Damper

Discussion

Apart from supply shortages, a review of the orders placed for vibration dampers indicates inconsistent ordering practices at various store locations. For example, the analysis shows that some locations are ordering up to ten times more vibration dampers than needed based on the circuit miles of covered conductors to be installed. On the other hand, the analysis shows that some locations with high covered conductor orders are not ordering enough dampers. To ensure consistent delivery of vibration dampers, the following guidance is developed by Supply Chain and Asset & Engineering Strategy team, and it will be applied towards the field requests. As more inventories become available, Supply Chain will distribute vibration dampers based on the guidance developed and the covered conductor assigned on-site at the designated location.

- 10214215 Spiral Dampers: 1 damper required per phase per span
 - 30 dampers should be allocated per 5,280 feet of covered conductor ²
- 10214216 (Spiral), 10214493, 10214494, 10214495, 10214496, 10214497, 10214498, 10214499 Stockbridge Dampers: 2 dampers required per phase per span
 - 60 dampers allocated per 5,280 feet of covered conductor ²

Action

Deviation from Distribution Overhead Construction Standards CC 190 when dampers are not available is acceptable for the duration of the damper shortage³, which is projected to last until December 31, 2021. SCE field crews and contractor personnel shall record any spans/locations on the Job Information Sheet (JIS) and <u>Damper Shortage Report</u>, which can be filled out online or in the form attached at the end of this bulletin (refer to Appendix A). The Damper Shortage Report is intended to capture pertinent information where vibration dampers were not installed due to the shortage. The Shortage Reports shall be sent to Niousha Tavakoli biweekly for damper retrofit determination⁴. Then, they will be compiled and sent to the Quality Organization to ensure that no QC corrective actions are given on these work orders. Once the material shortage has been resolved, another bulletin will be published to revoke the deviation process.

⁴ The go back will only target the high vibration susceptibility areas.



¹ This is distinguished from the standard installation requirement, and it is only for inventory purposes.

² Damper allocation assumptions are based on a system average of 180 feet span and should be utilized as guidance, not a one size fits all.

³The interim deviation from the standard only applies to construction, and planners need to plan
the projects in accordance with the standard as required.

Standards Affected

DOH CC 190

Contact Information

If you have any questions related to this bulletin, please contact:

- Niousha Tavakoli: 949-910-8819
 - o Niousha.Tavakoli@sce.com



Page 3 of 4

Internal Document

8/18/2021	HOT LINE	Ref. No. HL-1921
0/10/2021	HOI LINE	Nel. 140. IIL-1321

Appendix A- Damper Shortage Report

Structure Number			Chault Name					
Date	TD Number	Company Name	District	System Voltage	From	To	Circuit Name	Covered Conductor Size

3u	EDISON
No.EDMSON	INTERNATIONAL* Company

Page 4 of 4

Internal Document