Caroline Thomas Jacobs, Director

OFFICE OF ENERGY INFRASTRUCTURE SAFETY

715 P Street, 20th Floor | Sacramento, CA 95814 916.902.6000 | www.energysafety.ca.gov

July 14, 2021

To Wildfire Mitigation Plan stakeholders:

Enclosed is the Final Action Statement on the 2021 Wildfire Mitigation Plan (WMP) Update of Trans Bay Cable (TBC).

The evaluation of 2021 WMP Updates began at the California Public Utilities Commission's (CPUC) Wildfire Safety Division (WSD). Consistent with statute, the WSD, along with all its functions, transitioned to the Office of Energy Infrastructure Safety (Energy Safety) under the California Natural Resources Agency on July 1, 2021.¹

On June 4, 2021, a draft of this Action Statement was published on the CPUC's website and served to the service list of the CPUC's Rulemaking 18-10-007 for public review and comment. Comments on the Draft Action Statement were due on June 28, 2021 and considered in the final evaluation.

This Action Statement is the Office of Energy Infrastructure Safety's approval of TBC's 2021 WMP Update.

Sincerely,

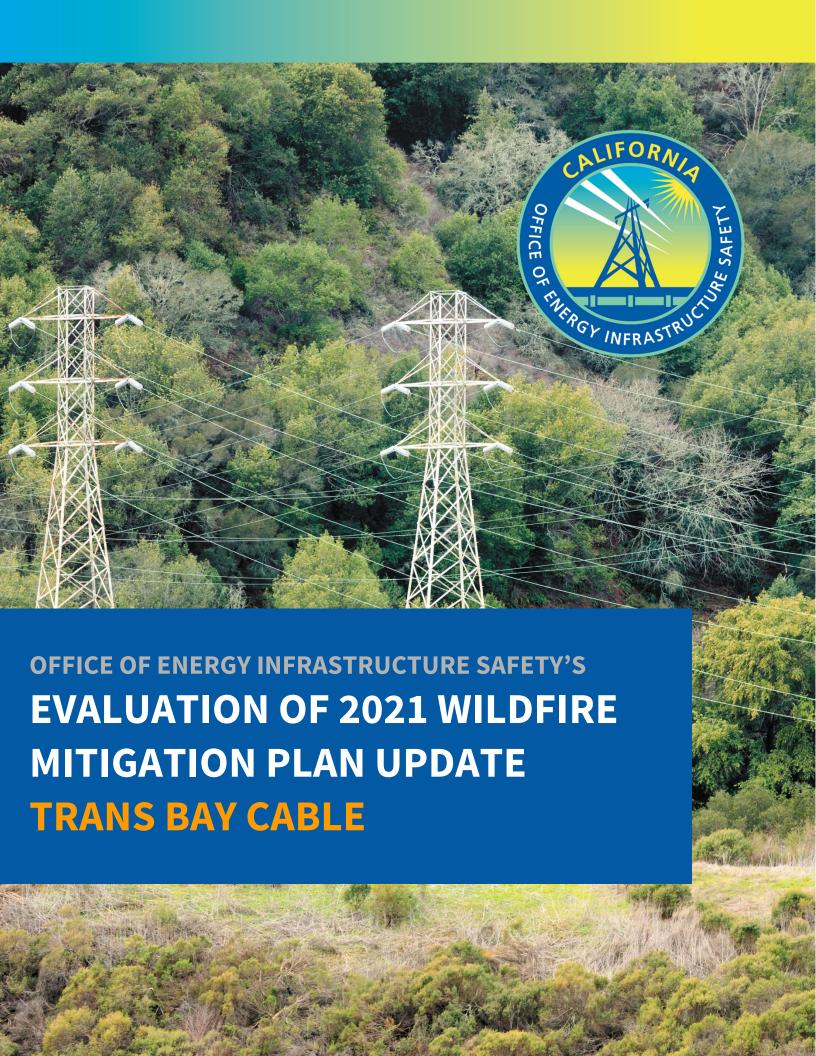
Lucy Morgans

Acting Program Manager, Safety Policy Division

Office of Energy Infrastructure Safety

Lucy Morgans

¹ See Assembly Bill 111, Stats. of 2019, Ch 81, Sec. 7.





Action Statement on 2021 Wildfire Mitigation Plan Update -Trans Bay Cable

Contents

Int	roduc	ction and Background	1
1.	Sun	nmary of key findings	4
:	L.1.	Areas of Significant Progress	4
:	L.2.	Revision Notices	4
:	L.3.	Key Areas for Improvement and Remedies	4
:	L.4.	Maturity Model Evaluation	5
2.	Wild	dfire Safety Advisory Board Input	5
3.	Pub	olic and Stakeholder Comment	6
4.	Disc	cussion	6
4	1.1.	Introductory sections of the WMP	6
4	1.2.	Actuals and planned spending for Mitigation Plan	6
4	1.3.	Lessons learned and risk trends	7
4	1.4.	Inputs to the plan and directional vision for WMP	8
4	1.5.	Metrics and underlying data	9
5.	Mit	igation initiatives and maturity evaluation	10
Į	5.1.	Risk Assessment and Mapping	12
Į	5.2.	Situational Awareness and Forecasting	13
į	5.3.	Grid Design and System Hardening	15
Į	5.4.	Asset Management and Inspections	17
į	5.5.	Vegetation Management and Inspections	18
į	5.6.	Grid Operations and Operating Protocols, including PSPS	19
į	5.7.	Data Governance	
į	5.8.	Resource Allocation Methodology	22
į	5.9.	Emergency Planning and Preparedness	23
į	5.10.	Stakeholder Cooperation and Community Engagement	25
6.	Pub	olic Safety Power Shutoff (PSPS), including directional vision for PSPS	27
7.	Nex	xt steps	28
8.	Con	nsultation with CAL FIRE	30
9.	Con	nments on draft action statement	30
10	Con	nclusion	30
11	Арр	oendix	1
:	l1.1.	Status of 2020 WMP Deficiencies	1
12	Atta	achments	1
:	L2.1.	Attachment 1: TBC's 2021 Maturity Survey	1
	12.1	1.1. TBC: Description of Data Sources	1
	12.1	1.2. TBC: Introduction to Maturity model scoring	
	12.1	1.3. TBC: Maturity detail by capability	3
	12.1	1.4. TBC: Numerical maturity summary	



INTRODUCTION AND BACKGROUND

This Action Statement represents the assessment of the California Public Utilities Commission's (CPUC) Wildfire Safety Division (WSD)¹ on the 2021 Wildfire Mitigation Plan (WMP or Plan) of Trans Bay Cable (TBC or the utility). This Plan is an update for the comprehensive 2020-2022 plan filed by TBC in 2020. TBC submitted its 2021 WMP Update on March 5, 2021 in response to guidelines provided by the WSD.² Assembly Bill 1054³ mandates that the WSD complete its evaluation of WMPs within three months of submission, unless the WSD issues an extension.⁴

TBC's 2021 WMP Update is approved.

1. Legal Authority

In 2018, following the devastating wildfires in 2016 and 2017, the California Legislature passed several bills increasing oversight of the electrical corporations' efforts to reduce utility-related wildfires.⁵ AB 1054 created the WSD at the CPUC and tasked it with reviewing annual WMPs submitted by electrical corporations under the CPUC's jurisdiction. As of July 2021, the WSD will become the Office of Energy Infrastructure Safety (Energy Safety) within the California Natural Resources Agency (CNRA).⁶

The main regulatory vehicle for the WSD to evaluate electrical corporations' wildfire risk reduction efforts is the WMP, which was first introduced in Senate Bill (SB) 1028⁷ and further defined in SB 901,⁸ AB 1054, and AB 111. Investor-owned electrical corporations (hereafter referred to as "utilities") are required to submit WMPs assessing their level of wildfire risk and providing plans for wildfire risk reduction. The CPUC evaluated the utilities' first WMPs under the SB 901 framework in 2019.⁹

AB 1054 and AB 111 transferred responsibility for evaluation and approval or denial of WMPs to the WSD; AB 1054 provides, "After approval by the division, the commission shall ratify the

¹ Because the WSD transitioned to the Office of Energy Infrastructure Safety (Energy Safety) on July 1, 2021, any references herein to WSD actions that post-date this transition should be interpreted as actions taken by Energy Safety or for which Energy Safety will take responsibility. Section 10 of the associated Resolution provides further detail on the transition of the WSD to Energy Safety.

² The Commission approved 2021 WMP guidelines in Resolution WSD-011.

³ Stats. of 2019, Ch. 79.

⁴ Pub. Util. Code § 8386.3(a).

⁵ In this document "utility" should be understood to mean "electrical corporation."

⁶ See AB 111, Stats. of 2019, Ch. 81.

⁷ Stats. of 2016, Ch. 598.

⁸ Stats. of 2018, Ch. 626.

⁹ See Rulemaking (R.) 18-10-007.



action of the division."¹⁰ The WSD must ensure utility wildfire mitigation efforts sufficiently address increasing utility wildfire risk. To support its efforts, the WSD developed a long-term strategic roadmap, Reducing Utility-Related Wildfire Risk (2020).¹¹ This strategic roadmap informs the WSD's work in updating the WMP process and guidelines and the WSD's evaluation of the WMPs.

2. Multi-Year Plan Process

In February and March of 2020, the utilities¹² submitted their three-year 2020-2022 WMPs. The WSD conducted its evaluation and either approved, conditionally approved, or denied the Plans. In the case of conditional approval, the WSD identified items missing or incomplete in the Plans on a scale of severity, with Class A Deficiencies representing issues that required resolution through a Remedial Compliance Plan (RCP).¹³ The 2020 Class B Deficiencies required resolution through Quarterly Reports,¹⁴ and Class C Deficiencies were to be resolved in the 2021 WMP Update.

The WSD approved TBC's 2020 WMP.

3. 2021 Evaluation Process

On November 16, 2020, the CPUC adopted updated WMP requirements (Guidelines) and procedures for the 2021 WMP Plan Year pursuant to Pub. Util. Code Section 8389(d). ¹⁵ The updates to the 2021 WMP Guidelines are intended to streamline the reporting and evaluation process. Pursuant to the adopted Guidelines, large utilities submitted 2021 WMP Updates on February 5, 2021; small and multi-jurisdictional utilities (SMJUs) and independent transmission operators (ITOs) submitted 2021 WMP Updates on March 5, 2021.

The 2021 WMP submissions are updates of the 2020-2022 WMPs and are intended to show progress since 2020 and report changes from the 2020 WMP. Importantly for 2021, the WSD amended its review process and will no longer issue conditional approvals. Instead, where the WSD found critical issues with 2021 submissions, the WSD is issuing a Revision Notice requiring

¹⁰ Pub. Util. Code § 8386.3(a).

¹¹ The Wildfire Safety Division's strategic roadmap Reducing Utility-Related Wildfire Risk (2020) (accessed March 4, 2021): https://www.cpuc.ca.gov/WSD/roadmap/

¹² Here we refer to all utilities that submitted a WMP in 2020: Pacific Gas and Electric Company (PG&E), Southern California Edison Company (SCE), San Diego Gas & Electric Company (SDG&E), PacifiCorp, Bear Valley Electric Service, Inc. (BVES), Liberty Utilities, Trans Bay Cable, LLC, and Horizon West Transmission, LLC; hereafter in this Action Statement "utilities" refers to the two ITOs, TBC and HWT, unless otherwise specified.

¹³ An RCP "must present all missing information and/or articulate the electrical corporation's plan, including proposed timeline, to bring the electrical corporation's WMP into compliance." See Resolution WSD-002 at 17.

¹⁴ "Class B issues are of moderate concern and require reporting on a quarterly basis by the electrical corporation to provide missing data or update its progress in a quarterly report." See Resolution WSD-002 at 18.

¹⁵ See www.cpuc.ca.gov/wildfiremitigationplans for adopted 2021 WMP Update Guidelines.



the utility to remedy such issues prior to completion of the 2021 WMP Update evaluation. Upon receipt of the utility's response to the Revision Notice, the WSD will determine whether the response is sufficient to warrant approval, although additional ongoing reporting or other conditions may be required, or the response is insufficient such that denial of the WMP is warranted due to the utility inadequately reducing wildfire risk and its potential impact to public safety.

The WSD evaluated 2021 WMP Updates according to the following factors:

- <u>Completeness:</u> The WMP is complete and comprehensively responds to the WMP statutory requirements and WMP Guidelines.
- <u>Technical feasibility and effectiveness:</u> Initiatives proposed in the WMP are technically feasible and are effective in addressing the risks that exist in the utility's service territory.
- Resource use efficiency: Initiatives are an efficient use of utility resources and focus on achieving the greatest risk reduction at the lowest cost.
- <u>Demonstrated year-over-year progress:</u> The utility has demonstrated sufficient progress on objectives and program targets reported in the prior annual WMP.
- <u>Forward-looking growth:</u> The utility demonstrates a clear action plan to continue reducing utility-related wildfires and the scale, scope, and frequency of Public Safety Power Shutoff (PSPS) events.¹⁶ In addition, the utility is sufficiently focused on long-term strategies to build the overall maturity of its wildfire mitigation capabilities while reducing reliance on shorter-term strategies such as PSPS and vegetation management.

To conduct its assessment, the WSD relied upon TBC's WMP submission and the subsequent update, input from California Department of Forestry and Fire Protection (CAL FIRE), input from the Wildfire Safety Advisory Board (WSAB), public comments, responses to the WSD's data requests, utility-reported data, and utility responses to the Utility Maturity Survey.

Upon completion of its review, the WSD determined whether each utility's 2021 WMP Update should either be:

- Approved (approval may include the requirement to address certain issues in the utility's subsequent WMP and/or through existing ongoing reporting processes), or,
- Denied (the utility does not have an approved WMP Update for 2021 and must reapply for approval in 2022).

¹⁶ A Public Safety Power Shutoff (PSPS) event, also called a de-energization event, is when a utility proactively and temporarily cuts power to electric lines that may fail in certain weather conditions in specific areas to reduce electric facility-caused fire risk.



4. Cost Recovery

This document does not approve costs attributable to WMPs, as statute requires electrical corporations to seek cost recovery and prove all expenditures are just and reasonable at a future time in their General Rate Cases (GRC) or an appropriate application. Nothing in this Action Statement nor CPUC's Resolution should be construed as approval of any WMP-related costs. ¹⁷

1. SUMMARY OF KEY FINDINGS

Pursuant to Public Utilities Code (Pub. Util. Code) Section 8386.3(a), this Action Statement is the totality of the WSD's review of TBC's 2021 WMP Update.

TBC's 2021 WMP Update is approved.

1.1. Areas of Significant Progress

The WSD finds that TBC has made significant progress over the past year and/or has matured in its mitigation strategies for future years in the following areas:

- TBC commissioned a third-party evaluation in 2020 to assess initiatives for fire
 protection capabilities and seismic upgrades to the main transformers. TBC
 implemented the evaluation's recommendation of storing additional fire suppression
 equipment at the Pittsburg substation.
- TBC installed transformer oil gas monitors at its Pittsburg station to track transformer health. These monitors proactively identify potential transformer vulnerabilities. This is in alignment with peer ITO.
- TBC installed a cable monitoring system to monitor the cable for physical vibration, temperature, and abnormal electrical discharge at the cable terminations.
- TBC contained its two converter stations with twelve foot, concrete perimeter walls to provide an additional layer of defense to prevent fire propagation.

1.2. Revision Notices

The WSD did not elect to issue a Revision Notice to TBC in this WMP Update review cycle.

1.3. Key Areas for Improvement and Remedies

The WSD evaluated 2021 WMP Updates with a particular focus on how the utility's chosen mitigations and strategies will drive down the risk of utility-related wildfires as well as the scale,

¹⁷ The WSD's approval and the Commission's ratification do not relieve the electrical corporation from any and all otherwise applicable permitting, ratemaking, or other legal and regulatory obligations.



scope, and frequency of PSPS events. The WSD approves TBC's 2021 WMP Update and did not identify key areas for improvement.

The WSD did not identify key areas for improvement for TBC. In some evaluation sections, the WSD lists issues and associated remedies. All remedies must be addressed in TBC's 2022 WMP Update. The WSD expects TBC to take action to address these issues and report on progress made over the year in its 2022 WMP Update.

1.4. Maturity Model Evaluation

The Wildfire Safety Division introduced a maturity model (the Utility Wildfire Mitigation Maturity Model) in 2020, providing a method to assess utility wildfire risk reduction capabilities and examine the relative maturity of individual wildfire mitigation programs. In 2020, the utilities completed a survey setting a baseline for maturity as well as anticipated progress over the three-year plan period. In 2021, the utilities again completed the survey, enabling the WSD to monitor progress and ascertain potential improvements to maturity based on progress to date.

The WSD makes the following key findings regarding TBC's maturity progress in 2021:

- TBC reports no progress in maturity scores from 2020 to 2021.
- TBC projects sharp increases in maturity scores for 2022, despite no growth in 2021, for the following categories: risk assessment and mapping, data governance, emergency planning and preparedness, and stakeholder cooperation and community engagement.

2. WILDFIRE SAFETY ADVISORY BOARD INPUT

The Wildfire Safety Advisory Board (WSAB) provided recommendations on the WMPs of Pacific Gas and Electric Company, Southern California Edison Company (SCE), and San Diego Gas & Electric Company (SDG&E) on April 16, 2021. The WSAB provided recommendations on the WMPs of the Bear Valley Electric Service, Inc. (BVES), PacifiCorp (PC), and Liberty Utilities, LLC. (Liberty) on May 13, 2021. The WSAB did not comment on TBC's 2021 WMP Update.

¹⁸ The WSAB's "Recommendations on the 2021 Wildfire Mitigation Plan Updates for Large Investor-Owned Utilities," approved April 14, 2021, and issued April 16, 2021, can be read here: https://www.cpuc.ca.gov/uploadedFiles/CPUCWebsite/Content/About_Us/Organization/Divisions/WSD/WSAB%2 ORecommendations%20on%202021%20Large%20IOU%20WMP%20Updates%20Issued%204.16.2021.pdf

¹⁹ The WSAB's "Recommendations on the 2021 Wildfire Mitigation Plan Updates for Small and Multi-Jurisdictional Utilities," approved May 12th, 2021, and issued May 13th, 2021, can be read here: https://www.cpuc.ca.gov/uploadedFiles/CPUCWebsite/Content/About_Us/Organization/Divisions/WSD/Draft%20 SMJU%20Recommendations%204-30-21.pdf



3. PUBLIC AND STAKEHOLDER COMMENT

On April 14, 2021, public comments were received for the SMJU/ITO 2021 WMP Updates. The WSD did not identify any significant issues specific to TBC within these comments.

4. **DISCUSSION**

The following sections discuss in detail the WMP, including progress over the past year, issues, and remedies to address by the next annual submission.

4.1. Introductory sections of the WMP

The first two sections of the WMP Guidelines²⁰ require the utility to report basic information regarding persons responsible for executing the plan and adherence to statutory requirements. Section 1 requires contact information (telephone and email) for the executive with overall responsibility and the specific program owners. In addition, all experts consulted in preparation of the WMP must be cited by name and include their relevant background/credentials. Contact information and names may be submitted in a redacted file.

Section 2 requires the utility to specify where each of the 22 requirements from Section 8386(c) of the Public Utilities Code are satisfied. Each utility shall both affirm that the WMP addresses each requirement AND cite the section and page number where it is more fully described.

The WSD did not identify key areas for improvement in the introductory sections of TBC's 2021 WMP Update, and the WSD finds that TBC has minimally satisfied all 22 requirements from Section 8386(c) of the Public Utilities Code.

4.2. Actuals and planned spending for Mitigation Plan

The WMP Guidelines²¹ requires utilities to report a summary of WMP expenditures, planned and actual, for the current WMP cycle. This also includes an estimated annual increase in costs to the ratepayer due to utility-related wildfires and wildfire mitigation activities.²² The WMP requires that ratepayer impact calculations are clearly shown to demonstrate how each value

²⁰ WSD-011 Attachment 2.2, 2021 Wildfire Mitigation Plan Guidelines Template, pp. 14-21 (accessed May 27, 2021):

https://docs.cpuc.ca.gov/PublishedDocs/Published/G000/M352/K460/352460864.pdf.

²¹ WSD-011 Attachment 2.2, 2021 Wildfire Mitigation Plan Guidelines Template, pp. 22-24 (accessed May 27, 2021):

https://docs.cpuc.ca.gov/PublishedDocs/Published/G000/M352/K460/352460864.pdf.

²² WSD-011 Attachment 2.2, 2021 Wildfire Mitigation Plan Guidelines Template, Section 3.2 "Summary of ratepayer impact," p. 23 (accessed June 2, 2021):

https://docs.cpuc.ca.gov/PublishedDocs/Published/G000/M352/K460/352460864.pdf.



was derived. Nothing in the request for such information should be construed as approval of any such expenditure, which is left to the CPUC pursuant to Pub. Util. Code Section 8386.4(b).

- TBC shows a small difference between its total 2020 planned spend and 2020 actual spend (\$11,322,000 to \$11,300,000).
- TBC reports \$0 spend in six initiative categories across the 2020-2022 WMP cycle:
 - Vegetation Management
 - Grid Operations and Protocols
 - o Data Governance
 - Resource Allocation Methodology
 - Emergency Planning and Preparedness
 - Stakeholder Cooperation and Community Engagement
- Consistent with its ITO peer, TBC's top three spend categories are (1) Grid Design and System Hardening, (2) Situational Awareness and Forecasting, and (3) Asset Management and Inspections.

4.3. Lessons learned and risk trends

This section of the WMP Guidelines²³ requires utilities to report how their plans have evolved since 2020 based on lessons learned, current risk trends, and research conducted. This section also requires utilities to report on potential future learnings through proposed and ongoing research.

Utilities must describe how the utility assesses wildfire risk in terms of ignition probability and estimated wildfire consequence using Commission adopted risk assessment requirements (for large electrical corporations) from the General Rate Case (GRC) Safety Model and Assessment Proceeding (S-MAP) and Risk Assessment Mitigation Phase (RAMP) at a minimum. The utility may additionally include other assessments of wildfire risk. The utility must:

- 1. Describe how it monitors and accounts for the contribution of weather and fuel to ignition probability and wildfire consequence.
- 2. Identify any areas where the Commission's High Fire Threat District (HFTD) should be modified.
- 3. Explain any "high fire threat" areas the utility considers that differ from Commission-adopted HFTD, and why such areas are so classified.
- 4. Rank trends anticipated to have the greatest impact on ignition probability and wildfire consequence.

²³ WSD-011 Attachment 2.2, 2021 Wildfire Mitigation Plan Guidelines Template, pp. 24-29 (accessed May 27, 2021):

https://docs.cpuc.ca.gov/PublishedDocs/Published/G000/M352/K460/352460864.pdf.



TBC provided all required information on lessons learned, current risk trends, and research conducted.

TBC commissioned a third-party evaluation of its off-site emergency response protocol.
 This evaluation revealed that transformer failures could potentially lead to difficult to extinguish fires and municipal fire departments are not likely to bring enough suppression materials to extinguish the fire in a timely manner. As a result, TBC purchased additional fire suppression equipment for its Pittsburg substation to ensure extinguishing materials are on site.²⁴

4.4. Inputs to the plan and directional vision for WMP

This section of the WMP Guidelines²⁵ requires the utility to rank and discuss trends anticipated to exhibit the greatest impact on ignition probability and wildfire consequence within the utility's service territory over the next 10 years. First, utilities must set forth objectives over the following timeframes: before the upcoming wildfire season, before the next annual update, within the next 3 years, and within the next 10 years. Second and more practically, utilities must report the current and planned qualifications of their workforce they expect in order to meet these objectives.

Goal, objectives, and program targets:

The goal of the WMP is shared across WSD and all utilities: documented reductions in the number of ignitions caused by utility actions or equipment and minimization of the societal consequences (with specific consideration of the impact on Access and Functional Needs populations and marginalized communities) of both wildfires and the mitigations employed to reduce them, including PSPS.

The WMP Guidelines²⁶ requires utilities to provide their objectives which are unique to each utility and reflect its 1, 3, and 10-year projections of progress toward the WMP goal. The WMP also requires utilities to report their unique program targets, which are quantifiable measurements of activity identified in WMPs and subsequent updates used to show progress toward reaching the objectives, such as number of trees trimmed or miles of power lines hardened.

²⁴ TBC's 2021 WMP Update p.28

²⁵ WSD-011 Attachment 2.2, 2021 Wildfire Mitigation Plan Guidelines Template, pp. 29-31(accessed May 27, 2021):

https://docs.cpuc.ca.gov/PublishedDocs/Published/G000/M352/K460/352460864.pdf.

²⁶ WSD-011 Attachment 2.2, 2021 Wildfire Mitigation Plan Guidelines Template, pp. 29-30 (accessed May 27, 2021):

https://docs.cpuc.ca.gov/PublishedDocs/Published/G000/M352/K460/352460864.pdf.



TBC has provided all required information.

- TBC's WMP objectives have not changed since its 2020 WMP. The overarching objective "is to comply with applicable provisions of California Public Utilities Code (PU Code) Section 8386 at TBC's facilities."²⁷
- TBC satisfies the requirement of presenting its 1, 3, and 10-year wildfire mitigation goals in Section 5.2 of its 2021 WMP Update. Before the next WMP Update, TBC's primary objective is to further harden its Pittsburg facility through enhanced fire suppression, awareness capabilities, and hardening assets to mitigate potential fire risks. Within the next 3 years, TBC plans to continue hardening efforts to its equipements and infrastructures and extend fire suppression improvements to auxiliary structures. In 10 years, TBC's objective is to achieve the highest level of Wildfire Mitigation Maturity given the scale and scope of its operations.²⁸

Workforce planning:

This subsection of the WMP Guidelines²⁹ requires utilities to report their worker qualifications and training practices regarding utility-related wildfire and PSPS mitigation for workers in mitigation-related roles including:

- 1. Vegetation inspections
- 2. Vegetation management projects
- 3. Asset inspections
- 4. Grid hardening
- 5. Risk event inspection

TBC provided all information required regarding worker qualifications within each of the required roles. TBC provides the worker titles, minimum qualifications, and full time employee (FTE) percentages by role for each of the mitigation-related roles listed above, except vegetation related roles as TBC does not have a vegetation management program.

4.5. Metrics and underlying data

The WMP Guidelines 30 require utilities to report metrics and program targets as follows:

²⁷ TBC's 2021 WMP Update p. 39

²⁸ TBC's 2021 WMP Update p. 40-41

²⁹ WSD-011 Attachment 2.2, 2021 Wildfire Mitigation Plan Guidelines Template, pp. 30-31 (accessed May 27, 2021):

https://docs.cpuc.ca.gov/PublishedDocs/Published/G000/M352/K460/352460864.pdf.

³⁰ WSD-011 Attachment 2.2, 2021 Wildfire Mitigation Plan Guidelines Template, pp. 32-41 (accessed May 27, 2021):

https://docs.cpuc.ca.gov/PublishedDocs/Published/G000/M352/K460/352460864.pdf.



- Progress metrics that track how much utility wildfire mitigation activity has managed to change the conditions of a utility's wildfire risk exposure in terms of drivers of ignition probability.
- Outcome metrics that measure the performance of a utility and its service territory in terms of both leading and lagging indicators of wildfire risk, PSPS risk, and other direct and indirect consequences of wildfire and PSPS, including the potential unintended consequences of wildfire mitigation work.
- Program targets measure tracking of proposed wildfire mitigation activities used to show progress toward a utility's specific objectives.³¹ Program targets track the utility's pace of completing activities as laid out in the WMPs but do not track the efficacy of those activities. The primary use of these program targets in 2021 will be to gauge utility follow-through on existing WMPs.

This section also requires utilities to provide several geographic information system (GIS) files detailing spatial information about their service territory and performance, including recent weather patterns, location of recent ignitions, area and duration of PSPS events, location of lines and assets, geographic and population characteristics, and location of planned initiatives.

Discussion relating to TBC's metrics and data are contained within the data governance section of this document.

5. MITIGATION INITIATIVES AND MATURITY EVALUATION

This section of the WMP Guidelines³² is the heart of the plan and requires the utility to describe each mitigation initiative it will undertake to reduce the risk of catastrophic wildfire. The utility is also required to self-report its current and projected progress to mitigate wildfire risk effectively,³³ a capability referred to in this document as "maturity" and measured by the WSD Utility Wildfire Mitigation Maturity Model ("Maturity Model"). Utility maturity is measured across the same categories used to report mitigation initiatives listed below, allowing WSD to evaluate a utility's reported and projected maturity in wildfire mitigation in the context of its corresponding current and planned initiatives. The ten maturity and mitigation initiative categories are listed below:

³¹ Objectives are unique to each utility and reflect the 1, 3, and 10-year projections of progress toward the WMP goal. See section 5.4 for review of the utility's objectives.

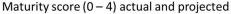
³² WSD-011 Attachment 2.2, 2021 Wildfire Mitigation Plan Guidelines Template, pp. 42-46 (accessed May 27, 2021):

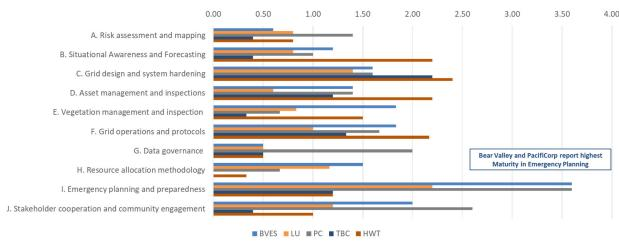
https://docs.cpuc.ca.gov/PublishedDocs/Published/G000/M352/K460/352460864.pdf.

³³ Utilities that filed a WMP were required to complete a survey in which they answered specific questions which assessed their existing and future wildfire mitigation practices across 52 capabilities at the time of filing and at the end of the three-year plan horizon. The 52 capabilities are mapped to the same ten categories identified for mitigation initiatives. The results of the survey can be found in Attachment 11.1. The most recent survey for each utility can be found on the WSD website here: https://www.cpuc.ca.gov/wildfiremitigationplans/.



- 1) Risk assessment and mapping
- 2) Situational awareness and forecasting
- 3) Grid design and system hardening
- 4) Asset management and inspections
- 5) Vegetation management and inspections
- 6) Grid operations and operating protocols
- 7) Data governance
- 8) Resource allocation methodology
- 9) Emergency planning and preparedness
- 10) Stakeholder cooperation and community engagement





Source: 2021 Maturity Model survey data

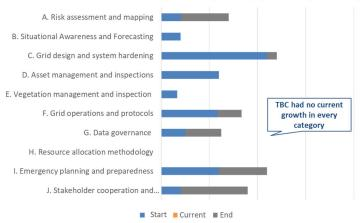
Figure 5.a: Self-reported Maturity by Category: SMJUs / ITOs

2.00

3.00

4.00

Maturity score (0 – 4) actual and projected



Projected growth through WMP cycle in Maturity by Category: <u>TransBay Cable</u> Scores						
Category	Start	Current	End			
A. Risk assessment and mapping	0.40	0.40	1.40			
B. Situational Awareness and Forecasting	0.40	0.40	0.40			
C. Grid design and system hardening	2.20	2.20	2.40			
D. Asset management and inspections	1.20	1.20	1.20			
E. Vegetation management and inspection	0.33	0.33	0.33			
F. Grid operations and protocols	1.17	1.17	1.67			
G. Data governance	0.50	0.50	1.25			
H. Resource allocation methodology	0.00	0.00	0.00			
I. Emergency planning and preparedness	1.20	1.20	2.20			
J. Stakeholder cooperation and community engagement	0.40	0.40	1.80			

Source: 2021 Maturity Model survey data

Figure 5.b: Trans Bay Cable: Projected growth through WMP cycle in Maturity by Category



Below, WSD evaluates TBC's initiatives across the ten categories in the context of its maturity model survey scores.

5.1. Risk Assessment and Mapping

Introduction

This section of the WMP Guidelines³⁴ requires the utility to discuss the risk assessment and mapping initiatives implemented to minimize the risk of its causing wildfires. Utilities must describe initiatives related to equipment maps and modelling of overall wildfire risk, ignition probability, wildfire consequence, risk-reduction impact, match-drop simulations,³⁵ and climate/weather-driven risks. This section also requires the utility to provide data on spending, miles of infrastructure treated, spend per treated line mile, ignition probability drivers targeted, projected risk reduction achieved from implementing the initiative, and other (i.e., non-ignition) risk drivers addressed by the initiative.

The parameters of risk assessment (discussed here) and resource allocation (discussed later in the "Resource Allocation Methodology" section) to reduce wildfire risk derive from the S-MAP and RAMP proceedings for the utility GRC (D.18-12-014).

The risk modelling conducted should ultimately inform the RSE analyses discussed in category 8, resource allocation methodology.

Overview

TBC is a transmission-only facility with the majority of its facilities underwater or inside a substation, therefore it has minimal wildfire risk. The WSD finds that TBC has satisfactorily documented its risk assessment and mapping practices and finds this portion of TBC's 2021 WMP Update to be sufficient. Any changes in this category must be addressed in TBC's 2022 WMP Update.

Progress over the past year

³⁴ WSD-011 Attachment 2.2, 2021 Wildfire Mitigation Plan Guidelines Template, pp. 43-44 (accessed May 27, 2021):

https://docs.cpuc.ca.gov/PublishedDocs/Published/G000/M352/K460/352460864.pdf.

³⁵ Simulations of the potential wildfire consequences of ignitions that occur along electric lines and equipment effectively showing the potential consequences if an ignition or "match was dropped" at a specific point in a utility's territory.

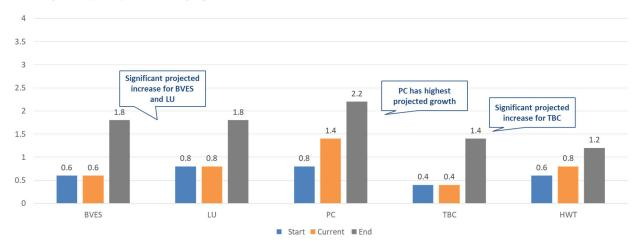


The WSD finds that TBC has made the following progress:

In 2020, TBC commissioned a third-party evaluation to assess initiatives for fire
protection capabilities and seismic upgrades to the main transformers. TBC
implemented the evaluation's recommendation of storing additional fire suppression
equipment at the Pittsburg substation.

Figure(s)

Maturity score (0 – 4) actual and projected



Source: 2021 Maturity Model survey data

Figure 5.1.a: A. Risk assessment and mapping Maturity score progress

5.2. Situational Awareness and Forecasting

Introduction

A strong weather monitoring and situational awareness system is an essential fire prevention/mitigation risk reduction strategy because it effectively alerts a utility's preparation and response to potentially dangerous fire weather conditions that can inform its decisions on PSPS implementation, grid design, and system hardening. It is also one of the most inexpensive strategies.

The situational awareness and forecasting section of the WMP Guidelines³⁶ requires the utility to discuss its use of cameras, weather stations, weather forecasting and modeling tools, grid monitoring sensors, fault indicators, and equipment monitoring. Situational awareness requires the utility to be aware of actual ignitions in real time and to understand the likelihood of utility

³⁶ WSD-011 Attachment 2.2, 2021 Wildfire Mitigation Plan Guidelines Template, p. 44 (accessed May 27, 2021): https://docs.cpuc.ca.gov/PublishedDocs/Published/G000/M352/K460/352460864.pdf.



ignitions based on grid and asset conditions, wind, fuel conditions, temperature, and other factors.

The WMP Guidelines refer to key situational awareness measures, including:

- 1. Installation of advanced weather monitoring and weather stations that collect data on weather conditions so as to develop weather forecasts and predict where ignition and wildfire spread are likely;
- 2. Installation of high-definition cameras throughout a utility's service territory, with the ability to control the camera's direction and magnification remotely;
- 3. Use of continuous monitoring sensors that can provide near-real-time information on grid conditions;
- 4. Use of a fire risk or fire potential index that takes numerous data points in given weather conditions and predicts the likelihood of wildfire; and,
- 5. Use of personnel to physically monitor areas of electric lines and equipment in elevated fire risk conditions.

Overview

TBC is a transmission-only facility with the majority of its equipment underwater or inside a substation, therefore has minimal wildfire risk. The WSD finds that TBC has satisfactorily documented its situational awareness and forecasting practices and finds this portion of TBC's 2021 WMP Update to be sufficient. Any changes in this category must be addressed in TBC's 2022 WMP Update.

Progress over the past year

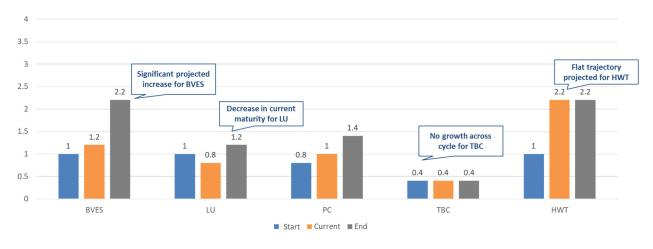
The WSD finds that TBC has made the following progress:

- TBC installed transformer oil gas monitors at its Pittsburg station to track transformer health. These monitors proactively identify potential transformer vulnerabilities. This is in alignment with its peer ITO.
- TBC installed a cable monitoring system to monitor the cable for physical vibration, temperature, and abnormal electrical discharge at the cable terminations. All of which may result in cable failure, fault, or potential derangement.

Figure(s)



Maturity score (0 - 4) actual and projected



Source: 2021 Maturity Model survey data

Figure 5.2.a: B. Situational awareness and forecasting Maturity score progress

5.3. Grid Design and System Hardening

Introduction

The grid design and system hardening section of the WMP Guidelines³⁷ examines how the utility is designing its system to reduce ignition risk and what it is doing to strengthen its distribution, transmission, and substation infrastructure to prevent causing catastrophic wildfires. This section also requires discussion of routine and non-routine maintenance programs, including whether the utility replaces or upgrades infrastructure proactively rather than running facilities to failure. Programs in this category, which often cover the most expensive aspects of a WMP, include initiatives such as the installation of covered conductors to replace bare overhead wires, undergrounding of distribution or transmission lines, and pole replacement programs. The utility is required, at a minimum, to discuss grid design and system hardening in each of the following areas:

- 1. Capacitor maintenance and replacement,
- 2. Circuit breaker maintenance and installation to de-energize lines upon detecting a fault,
- 3. Covered conductor installation,
- 4. Covered conductor maintenance,
- 5. Crossarm maintenance, repair, and replacement,
- 6. Distribution pole replacement and reinforcement, including with composite poles,
- 7. Expulsion fuse replacement,
- 8. Grid topology improvements to mitigate or reduce PSPS events,

³⁷ WSD-011 Attachment 2.2, 2021 Wildfire Mitigation Plan Guidelines Template, p. 44 (accessed May 27, 2021): https://docs.cpuc.ca.gov/PublishedDocs/Published/G000/M352/K460/352460864.pdf.



- 9. Installation of system automation equipment,
- 10. Maintenance, repair, and replacement of connectors, including hotline clamps,
- 11. Mitigation of impact on customers and other residents affected during PSPS event,
- 12. Other corrective action,
- 13. Pole loading infrastructure hardening and replacement program based on pole loading assessment program,
- 14. Transformer maintenance and replacement,
- 15. Transmission tower maintenance and replacement,
- 16. Undergrounding of electric lines and/or equipment,
- 17. Updates to grid topology to minimize risk of ignition in HFTDs, and,
- 18. Other/not listed items if an initiative cannot feasibly be classified within those listed above.

Overview

Given the primarily undergrounded nature of TBC's system, the majority of hardening efforts are not applicable. The WSD finds that TBC has satisfactorily documented its grid design and system hardening efforts and finds this portion of TBC's 2021 WMP Update to be sufficient. Any changes in this category must be addressed in TBC's 2022 WMP Update.

Progress over the past year

The WSD finds that TBC has made the following progress:

- TBC is converting its substations to gas insulated technology, which has less ignition risk than the current air insulated conductoring and bus-work.
- TBC has protective systems installed that work within microseconds in the event of a fault, as well as 24-hour System Operator oversight with manual shutdown power.
- TBC is installing transformer seismic upgrades to reduce ignitions as a result of seismic events. Upgrades should be completed in 2021.

Figure(s)



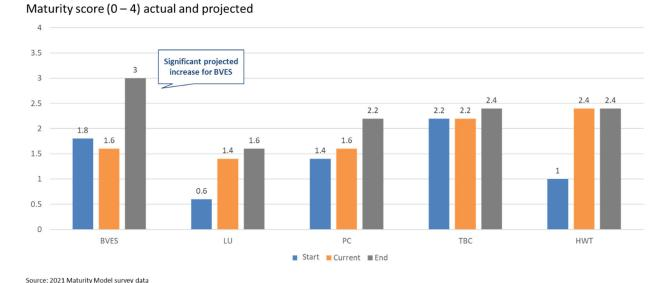


Figure 5.3.a: C. Grid design and system hardening Maturity score progress

5.4. Asset Management and Inspections

Introduction

The asset management and inspections portion of the WMP Guidelines³⁸ requires the utility to discuss power line/infrastructure inspections for distribution and transmission assets within the HFTD, including infrared, light detection and ranging (LiDAR), substation, patrol, and detailed inspections, designed to minimize the risk of its facilities or equipment causing wildfires. The utility must describe its protocols relating to maintenance of any electric lines or equipment that could, directly or indirectly, relate to wildfire ignition. The utility must also describe how it ensures inspections are done properly through a program of quality control.

Overview

TBC performs frequent inspections, with particular focus on equipment that could pose a risk for wildfires as well as fire suppression systems. TBC reports that there has been no change to its asset management and inspections approach since the 2020 WMP.³⁹ The WSD finds that TBC has satisfactorily documented its asset management and inspections practices and finds this portion of TBC's 2021 WMP Update to be sufficient. Any changes in this category must be addressed in TBC's 2022 WMP Update.

³⁸ WSD-011 Attachment 2.2, 2021 Wildfire Mitigation Plan Guidelines Template, pp. 44-45 (accessed May 27, 2021):

https://docs.cpuc.ca.gov/PublishedDocs/Published/G000/M352/K460/352460864.pdf.

³⁹ TBC's 2021 WMP Update p. 57



Figure(s)

Maturity score (0-4) actual and projected



Source: 2021 Maturity Model survey data

Figure 5.4.a: D. Asset management and inspections Maturity score progress

5.5. Vegetation Management and Inspections

Introduction

This section of the WMP Guidelines⁴⁰ requires utilities to discuss vegetation management inspections, including inspections that go beyond existing regulation, as well as infrared, light detection and ranging (LiDAR), and patrol inspections of vegetation around distribution and transmission lines/equipment, quality control of those inspections, and limitations on the availability of workers. The utility must also discuss collaborative efforts with local land managers, including efforts to maximize benefit from fuel treatment activities and fire break creation as well as the collaborative development of methods for identifying at-risk vegetation, determining trim clearances beyond minimum regulations, and identifying and mitigating impacts from tree trimming and removal (erosion, flooding, etc.).

Overview

TBC's facilities are in an urban/industrial environment and its transmission facilities are either buried or submerged beneath Bay Area waters. TBC does maintain vegetative fuels on its converter stations. The electrical corporation is a transmission-only facility with no distribution or customers. The majority of its facilities are underwater or inside a substation fence and has had no ignition incidents. The WSD finds that TBC has satisfactorily documented its vegetation

⁴⁰ WSD-011 Attachment 2.2, 2021 Wildfire Mitigation Plan Guidelines Template, p. 45 (accessed May 27, 2021): https://docs.cpuc.ca.gov/PublishedDocs/Published/G000/M352/K460/352460864.pdf.



management practices and protocols and finds this portion of TBC's 2021 WMP Update to be sufficient. Any changes in this category must be addressed in TBC's 2022 WMP Update.

Figure(s) Maturity score (0 – 4) actual and projected

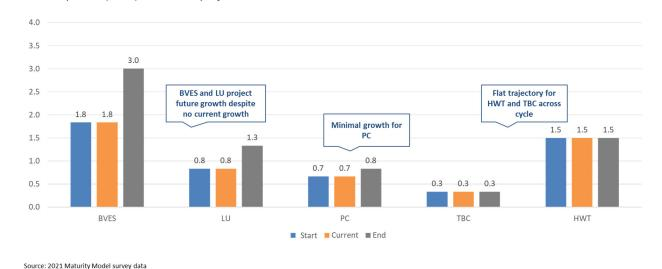


Figure 5.5.a: E. Vegetation management and inspections Maturity score progress

5.6. Grid Operations and Operating Protocols, including PSPS

Introduction

The grid operations and operating protocols section of the WMP Guidelines⁴¹ requires discussion of ways the utility operates its system to reduce wildfire risk. For example, disabling the reclosing function of automatic reclosers⁴² during periods of high fire danger (e.g., during Red Flag Warning conditions) can reduce utility ignition potential by minimizing the duration and amount of energy released when there is a fault. This section also requires discussion of work procedures in elevated fire risk conditions and protocols to reduce the frequency and scope of de-energization including PSPS events (e.g., through sectionalization, etc.). This section also requires the utility to report whether it has stationed and/or on-call ignition prevention and suppression resources and services.

⁴¹ WSD-011 Attachment 2.2, 2021 Wildfire Mitigation Plan Guidelines Template, p. 45 (accessed May 27, 2021): https://docs.cpuc.ca.gov/PublishedDocs/Published/G000/M352/K460/352460864.pdf.

⁴² A recloser is a switching device that is designed to detect and interrupt momentary fault conditions. The device can reclose automatically and reopen if a fault condition is still detected. However, if a recloser closes a circuit that poses the risk of ignition, wildfire may be the result. For that reason, reclosers are disabled in certain high fire risk conditions. During overcurrent situations, circuit breakers trip a switch that shuts off power to the electrical line.



Overview

TBC primarily relies on its Emergency Operations Plan to cover its Grid Operations and Operating Protocols, with some upgrades being completed based on a third-party assessment to improve fire suppression response and systems. The WSD finds that TBC has satisfactorily documented its grid operations and protocols and finds this portion of TBC's 2021 WMP Update to be sufficient. Any changes in this category must be addressed in TBC's 2022 WMP Update.

Progress over the past year

The WSD finds that TBC has made the following progress:

 TBC purchased and stationed additional fire suppression equipment at the Pittsburg substation after a third-party Wildfire Mitigation Assessment.⁴³ The third-party evaluation found that transformer failures could potentially lead to difficult to extinguish fires and municipal fire departments are not likely to bring enough suppression equipment to extinguish the fire.

Figure(s)

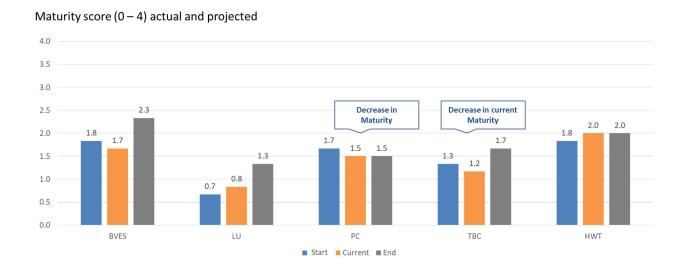


Figure 5.6.a: F. Grid operations and protocols Maturity score progress

5.7. Data Governance

Introduction

Source: 2021 Maturity Model survey data

⁴³ TBC's 2021 WMP Update p.66



The data governance section of the WMP Guidelines⁴⁴ requires information on the utility's initiatives to create a centralized wildfire-related data repository, conduct collaborative research on utility ignition and wildfire, document and share wildfire-related data and algorithms, and track and analyze near-miss data.

Overview

The WSD finds that TBC has satisfactorily documented its data governance practices and finds this portion of TBC's 2021 WMP Update to be sufficient. Any changes in data governance practices or capabilities must be addressed in TBC's 2022 WMP Update.

Issues and Remedies

While the WSD did not identify key areas for improvement in this category of TBC's 2021 WMP Update, the WSD finds the following issues and associated remedies. All remedies must be addressed in TBC's 2022 WMP Update. The WSD expects TBC to take action to address these issues and report on progress made over the year in its 2022 WMP Update.

 Issue: TBC reports maturity increases for data governance despite having no active initiatives in the data governance category and reporting no spend for the 2020-2022 WMP cycle. See summary Table 1 below for specific increases in maturity scores.

Capability 2021 Maturity Score 2022 Maturity Score

33. Data collection and curation 0 2

34. Data transparency and analytics 0 1

Table 1: TBC Data Governance Maturity Scores

Data source: 2021 Trans Bay Cable Utility Maturity Survey. 45

 Remedy: TBC must justify the above maturity increases despite having no active initiatives in the data governance category and reporting no spend for the 2020-2022 WMP cycle.

Figure(s)

⁴⁴ WSD-011 Attachment 2.2, 2021 Wildfire Mitigation Plan Guidelines Template, p. 45 (accessed May 27, 2021): https://docs.cpuc.ca.gov/PublishedDocs/Published/G000/M352/K460/352460864.pdf.

⁴⁵ See TBC's s 2021 response to the Maturity Survey (accessed April 29, 2021): https://www.cpuc.ca.gov/uploadedFiles/CPUCWebsite/Content/About Us/Organization/Divisions/WSD/TBC%202 021%20Survey.pdf



Maturity score (0-4) actual and projected

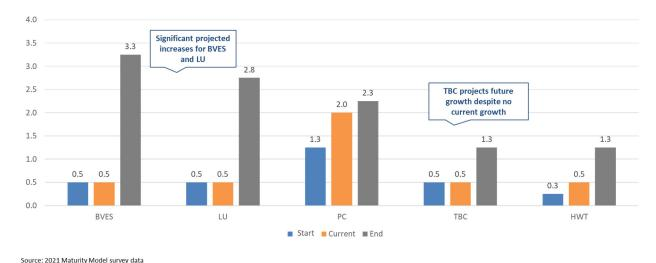


Figure 5.7.a: G. Data governance Maturity score progress

5.8. Resource Allocation Methodology

Introduction

The resource allocation methodology section of the WMP Guidelines⁴⁶ requires the utility to describe its methodology for prioritizing programs by cost-efficiency. This section requires utilities to discuss risk reduction scenario analysis and provide a risk-spend efficiency (RSE) analysis for each aspect of the plan.

Overview

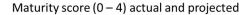
The objectives of TBC's resource allocation strategy are focused on the prevention and detection of wildfire ignition risks and to enable prompt emergency response to TBC facilities. There have been no changes to TBC's resource allocation methodology since the 2020 WMP. The WSD finds that TBC has satisfactorily documented its resource allocation methodology practices and finds this portion of TBC's 2021 WMP Update to be sufficient. Any changes in TBC's resource allocation practices or capabilities must be addressed in TBC's 2022 WMP Update.

Figure(s)

⁴⁶ WSD-011 Attachment 2.2, 2021 Wildfire Mitigation Plan Guidelines Template, p. 45 (accessed May 27, 2021): https://docs.cpuc.ca.gov/PublishedDocs/Published/G000/M352/K460/352460864.pdf.

⁴⁷ TBC's 2021 WMP Update p. 58





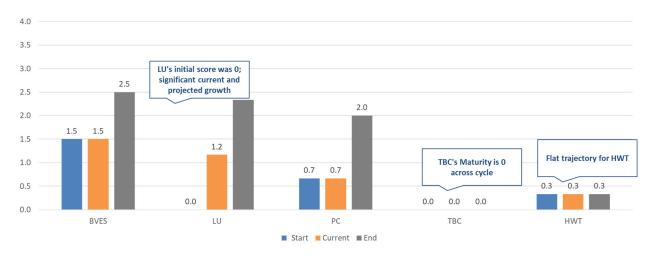


Figure 5.8.a: H. Resource allocation methodology Maturity score progress

5.9. Emergency Planning and Preparedness

Introduction

This section of the WMP Guidelines⁴⁸ requires a general description of the utility's overall emergency preparedness and response plan, including discussion of how the plan is consistent with legal requirements for customer support before, during, and after a wildfire, including support for low-income customers, billing adjustments, deposit waivers, extended payment plans, suspension of disconnection and nonpayment fees, and repairs. Utilities are also required to describe emergency communications before, during, and after a wildfire in languages deemed prevalent in a utility's territory (D.19-05-036, supplemented by D.20-03-004),⁴⁹ and other languages required by the Commission.

This section of the WMP also requires discussion of the utility's plans for coordination with first responders and other public safety organizations, plans to prepare for and restore service, including workforce mobilization and prepositioning of equipment and employees, and a showing that the utility has an adequately sized and trained workforce to promptly restore service after a major event.

⁴⁸ WSD-011 Attachment 2.2, 2021 Wildfire Mitigation Plan Guidelines Template, p. 46 (accessed May 27, 2021): https://docs.cpuc.ca.gov/PublishedDocs/Published/G000/M352/K460/352460864.pdf.

⁴⁹ A language is prevalent if it is spoken by 1,000 or more persons in the utility's territory or if it is spoken by 5% or more of the population within a "public safety answering point" in the utility territory. See Cal. Government Code § 53112.



Overview

The WSD finds that TBC has satisfactorily documented its emergency planning and preparedness practices and capabilities. The WSD recommends that as TBC grows its footprint in California, TBC will evaluate and make appropriate changes to its disaster and emergency preparedness plan. TBC reports no changes to its emergency preparedness and planning practices since the 2020 WMP. Any changes in emergency planning and preparedness practices or capabilities must be addressed in TBC's 2022 WMP Update.

Issues and Remedies

While the WSD did not identify key areas for improvement in this category of TBC's 2021 WMP Update, the WSD finds the following issues and associated remedies. All remedies must be addressed in TBC's 2022 WMP Update. The WSD expects TBC to take action to address these issues and report on progress made over the year in its 2022 WMP Update.

Issue: TBC reports maturity increases for emergency preparedness and planning despite
having no active initiatives in the emergency preparedness category and reporting no
spend for the 2020-2022 WMP cycle. See summary Table 2 below for specific increases
in maturity scores.

5 , ,				
Capability	2021 Maturity Score	2022 Maturity Score		
43. Wildfire plan integrated with	0	3		
overall disaster/emergency plan				
46. Protocols in place to learn from	2	4		
wildfire events				

Table 2: TBC Emergency Preparedness and Planning Maturity Scores

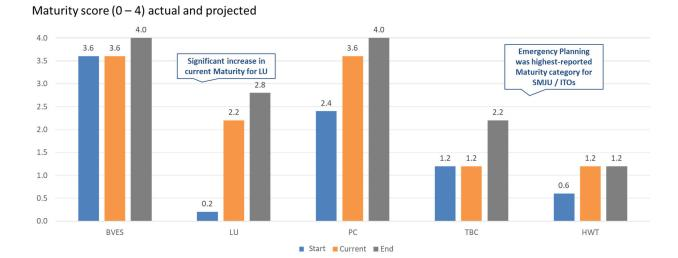
Data source: 2021 Trans Bay Cable Utility Maturity Survey. 50

 Remedy: TBC must justify the above maturity increases despite having no active initiatives in the emergency preparedness and planning category and reporting no spend for the 2020-2022 WMP cycle.

Figure(s)

⁵⁰ See TBC's 2021 response to the Maturity Survey (accessed April 29, 2021): https://www.cpuc.ca.gov/uploadedFiles/CPUCWebsite/Content/About Us/Organization/Divisions/WSD/TBC%202 021%20Survey.pdf





Source: 2021 Maturity Model survey data

Figure 5.9.a: I. Emergency planning and preparedness Maturity score progress

5.10.Stakeholder Cooperation and Community Engagement

Introduction

The final initiative category in the WMP Guidelines⁵¹ requires the utility to report on the extent to which it will engage the communities it serves and cooperate and share best practices with community members, agencies outside California, fire suppression agencies, forest service entities and others engaged in vegetation management or fuel reduction.

Overview

As a transmission-only utility, TBC does not serve end-use customers or have a traditional service territory. Therefore, it does not provide customer support or engage with communities during an emergency. Despite not engaging directly with communities, TBC developed a communication and coordination protocol with its primary stakeholders (California Independent System Operator and Pacific Gas and Electric) where the president or designee will implement its communications protocols in the case of an emergency. TBC reports no changes to its stakeholder cooperation and community engagement practices since the 2020 WMP.

The WSD finds that TBC has satisfactorily documented its stakeholder cooperation and community engagement practices and capabilities. Any changes in stakeholder cooperation and

⁵¹ WSD-011 Attachment 2.2, 2021 Wildfire Mitigation Plan Guidelines Template, p. 46 (accessed May 27, 2021): https://docs.cpuc.ca.gov/PublishedDocs/Published/G000/M352/K460/352460864.pdf.



community engagement practices or capabilities must be addressed in TBC's 2022 WMP Update.

Issues and Remedies

While the WSD did not identify key areas for improvement in this category of TBC's 2021 WMP Update, the WSD finds the following issues and associated remedies. All remedies must be addressed in TBC's 2022 WMP Update. The WSD expects TBC to take action to address these issues and report on progress made over the year in its 2022 WMP Update.

 Issue: TBC reports maturity increases for stakeholder cooperation and community engagement despite having no active initiatives in this category and reporting no spend for the 2020-2022 WMP cycle. See summary Table 3 below for specific increases in maturity scores.

Table 3: TBC Stakeholder Cooperation and Community Engagement Maturity Scores

Capability	2021 Maturity Score	2022 Maturity Score
48. Cooperation and best practice	0	4
sharing with other utilities		
49. Engagement with communities	0	3
on utility wildfire mitigation		

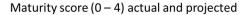
Data source: 2021 Trans Bay Cable Utility Maturity Survey. 52

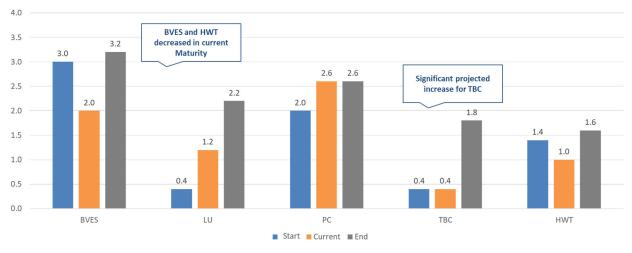
 Remedy: TBC must justify the above maturity increases despite having no active initiatives in the stakeholder cooperation and community engagement category and reporting no spend for the 2020-2022 WMP cycle.

Figure(s)

⁵² See TBC's 2021 response to the Maturity Survey (accessed April 29, 2021): https://www.cpuc.ca.gov/uploadedFiles/CPUCWebsite/Content/About Us/Organization/Divisions/WSD/TBC%202 021%20Survey.pdf







Source: 2021 Maturity Model survey data

Figure 5.10.a: J. Stakeholder cooperation and community engagement Maturity score progress

6. PUBLIC SAFETY POWER SHUTOFF (PSPS), INCLUDING DIRECTIONAL VISION FOR PSPS

Introduction

In recent years, Public Safety Power Shutoffs (PSPS) have been increasingly used by utilities to mitigate wildfire risk. PSPS events introduce substantial risk to the public and impose a significant burden on public services that must activate during a PSPS event. The WSD supports the use of PSPS only as a last resort and expects the utilities to clearly present plans for reducing the scale, scope, and frequency of PSPS events.

In 2021, WSD separated the reporting of PSPS from the reporting of mitigations and progress metrics to reflect the definition of PSPS as a measure of last resort rather than a mitigation option (pursuant to Guidance Resolution WSD-002 and PSPS decisions D.19-05-036 and D.20-03-004). This section of the WMP Guidelines requires utilities to report their current and projected progress in PSPS mitigation, including lessons learned from the prior year, de-

⁵³ When calculating RSE for PSPS, electrical corporations generally assume 100 percent wildfire risk mitigation and very low implementation costs because societal costs and impact are not included. When calculated this way, PSPS will always rise to the top as a wildfire mitigation tool, but it will always fail to account for its true costs to customers. Therefore, electrical corporations shall not rely on RSE calculations as a tool to justify the use of PSPS.

⁵⁴ WSD-011 Attachment 2.2, 2021 Wildfire Mitigation Plan Guidelines Template, pp. 46-49 (accessed May 27, 2021):

https://docs.cpuc.ca.gov/PublishedDocs/Published/G000/M352/K460/352460864.pdf.



energization and re-energization protocols, PSPS outcome metrics, plans to reduce future PSPS impacts, and community engagement.

Overview

TBC is a transmission-only utility and does not serve retail customers. TBC states that it anticipates no future need to call a PSPS event and reports no significant changes to its PSPS vision or implementation from its approved 2020 WMP. The WSD finds that TBC has satisfactorily documented its PSPS practices and capabilities. Any changes in its PSPS practices or capabilities must be addressed in TBC's 2022 WMP Update.

7. NEXT STEPS

TBC must address the issues identified in the WSD's review of TBC's 2021 WMP Update over the course of the next year. The WSD expects TBC to take action to address these issues and report on progress made over the year in its 2022 WMP Update.

Change Orders

If TBC seeks to significantly modify (i.e., reduce, increase, or end) WMP mitigation measures in response to data and results on electrical corporation ignition risk reduction impacts, TBC must submit a Change Order Report. At a high level, the objective of the change order process is to ensure the electrical corporation continues to follow the most effective and efficient approach to mitigating its wildfire risk. This could change as new information becomes available and as the electrical corporation gains experience and measures the outcomes of its initiatives.

The change order process set forth herein provides a mechanism for the electrical corporation to make adjustments based on this information and experience. The goal of this process is to ensure that utilities make significant changes to their WMPs only if the utilities demonstrate these changes to be improvements per WMP approval criteria (i.e., completeness, technical feasibility, effectiveness, and resource use efficiency). Another goal of the change order process is to maximize the WSD's visibility and ability to respond to any significant changes to the approved plan as efficiently and in as streamlined a way as possible.

A "significant" change to a utility's WMP that would trigger the change order process is defined below:

A change falls into the following initiative categories, i) risk assessment and mapping, ii) vegetation management and inspections, iv) grid design and system hardening, or v) asset management and inspections.

<u>or</u>

A change to the utility's PSPS strategy, protocols and/or decision-making criteria.

and

• Meets one or more of the following criteria:



- A change that would result in an increase, decrease, or reallocation of more than \$5 million constituting a greater than 10% change in spend allocation.
- A change that reduces or increases the estimated risk reduction value of an initiative more than 25%.
- A change that results in a radical shift of either the strategic direction or purpose of an initiative (e.g., introducing use of a novel risk model that reverses the risk profile of the utility's circuits).

If an electrical corporation is unsure whether a change is significant, the corporation is encouraged to submit an advance inquiry on the matter. The change order process is not intended to provide electrical corporations with a pass to unilaterally change their WMP initiatives and program targets; rather, its purpose is to provide a mechanism for refining certain elements of WMP initiatives when there is demonstrable quantitative and qualitative justification for doing so.

Utilities shall submit any Change Order Reports by November 1, 2021. The WSD will review change orders and may issue either an approval or a denial if proposed changes are deemed to be materially out of alignment with the WSD's goals.

At a minimum, each proposed change order shall provide the following information:

- i.The proposed change
 - a. The initiative being altered with reference to where in the WMP the initiative is discussed
 - b. The planned budget of that initiative, including:
 - i.Planned spend in the 2021 WMP Update of the initiative being altered
 - ii.Of the planned spend identified in i. above, how much has already been spent
 - iii.Planned spend for the remainder of the WMP plan period
 - iv.If spend is being redeployed, how much is being redeployed and to/from which budget
 - c. The type of change being proposed, reported as one of the following:
 - i.Increase in scale
 - ii.Decrease in scale
 - iii.Change in prioritization
 - iv.Change in deployment timing
 - v.Change in work being done
 - vi.Other change (described)
 - d. A detailed description of the proposed change

ii. Justification for the proposed change

- a. In what way, if any, does the change address or improve:
 - i.Completeness
 - ii. Technical feasibility of the initiative
 - iii.Effectiveness of the initiative



iv.Resource use efficiency over portfolio of WMP initiatives iii.Change in expected outcomes from the proposed change

- a. What outcomes, including quantitative ignition probability and PSPS risk reduction, was the changed initiative expected to achieve in the 2021 WMP Update?
- b. What outcomes, including quantitative ignition probability and PSPS risk reduction, will the initiative deliver with the proposed adjustment?

Submission of Change Order Reports shall be through Energy Safety's e-filing. Change orders must be submitted to the 2021 WMPs Docket (docket #2021-WMPs). Utilities shall concurrently serve all reports on the Department of Forestry and Fire Protection at CALFIREUtilityFireMitigationUnit@fire.ca.gov.

Stakeholders may comment on Change Order Reports within fifteen days of submission following the submission instructions above but may not otherwise seek change orders through this-process. The WSD may modify the process for submitting or reviewing change orders at its discretion with written notice.

8. CONSULTATION WITH CAL FIRE

Pub. Util. Code Section 8386.3(a) requires the WSD to consult with CAL FIRE in reviewing electrical corporations' 2021 WMP Updates. The Commission and CAL FIRE have a memorandum of understanding in place to facilitate this consultation (Pub. Util. Code Section 8386.5). The Commission and the WSD have met these requirements, but this Action Statement does not purport to speak for CAL FIRE.

9. COMMENTS ON DRAFT ACTION STATEMENT

No comments were submitted for TBC; therefore, no substantive changes were made to this Action Statement.

10. CONCLUSION

TBC's 2021 WMP Update is approved.

Catastrophic wildfires remain a serious threat to the health and safety of Californians. Electrical corporations, including TBC, must continue to make progress toward reducing utility-related wildfire risk. Through the approval of TBC's 2021 WMP submission, the WSD expects TBC to effectively implement its wildfire mitigation activities to reduce the risk of utility-related ignitions and the potential catastrophic consequences if an ignition occurs as well as to reduce the scale, scope, and frequency of PSPS events. TBC must meet the commitments in its 2020



WMP and fully comply with the conditions listed in this Action Statement to ensure it is achieving a meaningful reduction of utility-related wildfire and PSPS risk within its service territory.

Lucy Morgans

Acting Program Manager,

Office of Energy Infrastructure Safety

Lucy Morgans

California Natural Resources Agency



11. APPENDIX

11.1. Status of 2020 WMP Deficiencies

The 2020 WMP Resolutions for each utility contained a set of "Deficiencies" and associated "Conditions" to remedy those issues. Each issue was categorized into one of the following classes, with Class A being the most serious:

- Class A aspects of the WMP are lacking or flawed;
- Class B insufficient detail or justification provided in the WMP;
- Class C gaps in baseline or historical data, as required in the 2020 WMP Guidelines.

Class A deficiencies were of the highest concern and required a utility to develop and submit to the WSD a Remedial Compliance Plan (RCP) to resolve the identified issue within 45 days of Commission ratification of the Resolution. Class B deficiencies were of medium concern and required reporting by the utility to provide missing data or a progress update in its Quarterly Report. Such reporting was either on a one-time basis or ongoing as set forth in each condition. Class C deficiencies required the utility to submit additional detail and information or otherwise come into compliance in its following annual WMP Update. Detailed descriptions of the RCP and quarterly reports are contained in Resolution WSD-002, the Guidance Resolution on Wildfire Mitigation Plans.⁵⁵

Deficiencies have either been resolved or are folded into 2021 issues, as detailed in the table below.

The WSD issued a full approval of TBC's 2020 WMP with no identified deficiencies.

⁵⁵ The Draft Guidance Resolution WSD-002 can be found here on the CPUC website: https://docs.cpuc.ca.gov/PublishedDocs/Published/G000/M336/K461/336461968.pdf



12. ATTACHMENTS

12.1. Attachment 1: TBC's 2021 Maturity Survey

12.1.1. TBC: Description of Data Sources

Data related to the Maturity Model is based on the latest submitted versions of 2021 Utility Wildfire Mitigation Maturity Survey ("Survey") as of May 5, 2021. Data for the Maturity Model is pulled from Survey responses unless stated otherwise.

All source data (the WMP and the Survey responses) are available at: https://www.cpuc.ca.gov/wildfiremitigationplans/.

All the analysis and corresponding tables presented in this appendix rely upon data that is self-reported by the utilities. By utilizing and presenting this self-reported data in this appendix, the WSD is not independently validating that all data elements submitted by utilities are accurate. The WSD will continue to evaluate utility data, conduct data requests, and conduct additional compliance activities to ensure that data provided is accurate.

12.1.2. TBC: Introduction to Maturity model scoring⁵⁶

In order to determine "maturity" in any one capability, the WSD assigned levels to each aspect of the electrical corporations' wildfire mitigation efforts. Each capability was assigned a level, from 0 – 4 range, with 0 being the lowest and 4 the highest. The WSD calculated a maturity level, in accordance with the required elements to achieve each level, as outlined in the maturity model rubric.

The levels were calculated using an "all or nothing" binary approach. That is, levels are reported as whole numbers only.⁵⁷ Thus, in order to reach a specific maturity level, an electrical corporation would have to meet 100 percent of the threshold requirements for that level, as detailed in the maturity model rubric. In general, the maturity model rubric outlines numerous elements that are required to be met to achieve a given level, and the sophistication of requirements to reach a level typically increases with each successively higher maturity level.

For example, to obtain a level of 1 in Capability 24 of the 52 total capabilities, titled "Vegetation grow-in mitigation," the electrical corporation (or utility) must demonstrate the following: "[u]tility maintains vegetation around lines and equipment according to minimum statutory and regulatory clearances. Utility: i) removes vegetation waste along right of ways and ii) within 1 week of cutting vegetation across entire grid."

⁵⁶ From WSD-002 p. 10-11

⁵⁷ Note: The category averages shown in 11.1.3 (below) average the capability scores and may include decimals.



Thus, in order to receive a maturity level of 1 for Capability 24, an electrical corporation would not only have to maintain minimum regulatory clearances around its overhead lines but also remove the vegetation waste along its right of ways within one week of conducting vegetation clearance work. If an electrical corporation meets only one of these requirements, then it would be assigned the next lowest level. In this example, a level of 0 would be assigned and the electrical corporation would not receive "partial credit" towards a level of 1.

12.1.3. TBC: Maturity detail by capability

Legend: *Maturity Model Scores*

0 1 2 3 4

Category A. Risk Assessment and Mapping

	Avg cycle start maturity: 0.4	Avg current maturity: 0.4	Avg projected cycle end maturity: 1.4
	Capability 1. Climate	scenario modeling	
Capability maturity level based on Maturity Rubric (0 - 4)	Start of cycle: 1	By end of year 1 (current): 1	Planned state by end of cycle: 1 (projected)
	Responses to su Survey questions and the utility		
Question	Start of cycle	By end of year 1 (current)	Planned state by end of cycle
1a: How sophisticated is utility's ability to estimate the risk of weather scenarios?	ii. Wildfire risk can be reliably determined based on weather and its impacts	ii. Wildfire risk can be reliably determined based on weather and its impacts	ii. Wildfire risk can be reliably determined based on weather and its impacts
1b: How are scenarios assessed?	iii. Independent expert assessment, supported by historical data of incidents and near misses	iii. Independent expert assessment, supported by historical data of incidents and near misses	iii. Independent expert assessment, supported by historical data of incidents and near misses
1c: How granular is utility's ability to model scenarios?	v. Asset-based	v. Asset-based	v. Asset-based
1d: How automated is the tool?	i. Not automated	i. Not automated	i. Not automated
1e: What additional information is used to estimate model weather scenarios and their risk?	v. Weather measured at the circuit level, how weather effects failure modes and propagation, existing hardware, level of vegetation	v. Weather measured at the circuit level, how weather effects failure modes and propagation, existing hardware, level of vegetation	v. Weather measured at the circuit level, how weather effects failure modes and propagation, existing hardware, level of vegetation



1f: To what extent is future change in climate taken into account for future risk estimation?	 i. Future climate change not accounted for in estimating future weather and resulting risk 	i. Future climate change not accounted for in estimating future weather and resulting risk	ii. Future risk estimates take into account generally higher risk across entire service territory due to changing climate

	Capability 2. Ignitic	on risk estimation		
Capability maturity level based on Maturity Rubric (0 - 4)	Start of cycle: 0	By end of year 1 (current): 0		
Responses to survey questions Survey questions and the utility's responses are shown below				
Question	Start of cycle	By end of year 1 (current)	Planned state by end of cycle	
2a: How is ignition risk calculated? 2b: How automated is the	ii. Tools and processes can reliably categorize the risk of ignition across the grid into at least two categories based on characteristics and condition of lines, equipment, surrounding vegetation, and localized weather patterns	ii. Tools and processes can reliably categorize the risk of ignition across the grid into at least two categories based on characteristics and condition of lines, equipment, surrounding vegetation, and localized weather patterns	ii. Tools and processes can reliably categorize the risk of ignition across the grid into at least two categories based on characteristics and condition of lines, equipment, surrounding vegetation, and localized weather patterns	
ignition risk calculation tool?	i. Not automated	i. Not automated	i. Not automated	
2c: How granular is the tool?	v. Asset-based	v. Asset-based	v. Asset-based	
2d: How is risk assessment confirmed? Select all that apply.	i. By experts ii. By historical data	i. By experts ii. By historical data	i. By experts ii. By historical data	



2e: What confidence interval, in percent, does the utility use in		>60%, or no quantified confidence	
its wildfire risk assessments?	>60%, or no quantified confidence interval	interval	>90%

	Capability 3. Estimation of wildfir	e consequences for communities	
Capability maturity level based on Maturity Rubric (0 - 4)	Start of cycle: 0	By end of year 1 (current): 0	
	Responses to su Survey questions and the utilit	• •	
Question	Start of cycle	By end of year 1 (current)	Planned state by end of cycle
3a: How is estimated consequence of ignition relayed?	iv. Consequence of ignition events quantitatively, accurately, and precisely estimated	iv. Consequence of ignition events quantitatively, accurately, and precisely estimated	iv. Consequence of ignition events quantitatively, accurately, and precisely estimated
3b: What metrics are used to estimate the consequence of ignition risk?	 i. As a function of at least one of the following: structures burned, potential fatalities, or area burned 	 i. As a function of at least one of the following: structures burned, potential fatalities, or area burned 	iii. As a function of at least potential fatalities, structures burned, area burned, monetary damages, impact on air quality, and impact on GHG reduction goals
3c: Is the ignition risk impact analysis available for all seasons?	ii. Yes	ii. Yes	ii. Yes
3d: How automated is the ignition risk estimation process?	i. Not automated	i. Not automated	i. Not automated
3e: How granular is the ignition risk estimation process?	v. Asset-based	v. Asset-based	v. Asset-based
3f: How are the outputs of the ignition risk impact assessment tool evaluated?	iii. Outputs independently assessed by experts and confirmed by historical data	iii. Outputs independently assessed by experts and confirmed by historical data	iii. Outputs independently assessed by experts and confirmed by historical data



i. Level and conditions of vegetation and weather, including the vegetation specific to estimate impact? ii. Level and conditions of vegetation and weather, including the vegetation specific immediately surrounding the ignition site.	es immediately surrounding the	iii. Level and conditions of vegetation and weather, including the vegetation specifies immediately surrounding the ignition site and up-to-date moisture content, local weather patterns
--	--------------------------------	---

	Capability 4. Estimation of wildfire	and PSPS risk-reduction impact	
Capability maturity level based on Maturity Rubric (0 - 4)	Start of cycle: 1	By end of year 1 (current): 1	Planned state by end of cycle: 3 (projected)
	Responses to sur		
	Survey questions and the utility	's responses are shown below	
Question	Start of cycle	By end of year 1 (current)	Planned state by end of cycle
4a: How is risk reduction impact estimated?	iii. Approach reliably estimates risk reduction potential of initiatives on an interval scale (e.g. specific quantitative units)	iii. Approach reliably estimates risk reduction potential of initiatives on an interval scale (e.g. specific quantitative units)	iv. Approach reliably estimates risk reduction potential of initiatives on an interval scale (e.g. specific quantitative units) with a quantitative confidence interval
4b: How automated is your ignition risk reduction impact assessment tool?	i. Not automated	i. Not automated	iii. Mostly (>=50%)
4c: How granular is the ignition risk reduction impact assessment tool?	v. Asset-based	v. Asset-based	v. Asset-based
4d: How are ignition risk reduction impact assessment tool estimates assessed?	ii. With evidence and logical reasoning	ii. With evidence and logical reasoning	iv. Independent expert assessment, supported by historical data of incidents and near misses



4e: What additional information is used to estimate risk reduction impact?	iii. Existing hardware type and condition, including operating history	iv. Existing hardware type and condition, including operating history; level and condition of vegetation; weather	v. Existing hardware type and condition, including operating history; level and condition of vegetation; weather; and combination of initiatives already deployed

	Capability 5. Risk maps an	d simulation algorithms	
Capability maturity level based on Maturity Rubric (0 - 4)	Start of cycle: 0	By end of year 1 (current): 0	Planned state by end of cycle: 3 (projected)
	Responses to sur	rvey questions	
	Survey questions and the utility	's responses are shown below	
Question	Start of cycle	By end of year 1 (current)	Planned state by end of cycle
5a: What is the protocol to update risk mapping algorithms? 5b: How automated is the mechanism to determine whether to update algorithms based on deviations?	No defined process for updating risk mapping algorithms	i. No defined process for updating risk mapping algorithms	ii. Risk mapping algorithms updated based on detected deviations of risk model to ignitions and propagation
	i. Not automated	i. Not automated	iii. Mostly (>=50%)
5c: How are deviations from risk model to ignitions and	i Not gurrantly calculated	i Not currently coloulated	iii Cami autamatad propass
propagation detected?	i. Not currently calculated	i. Not currently calculated	iii. Semi-automated process
5d: How are decisions to update algorithms evaluated?	i .Not currently evaluated	i .Not currently evaluated	iii. Independently evaluated by experts and historical data



5e: What other data is used to		iii. Current and historic ignition	
make decisions on whether to update algorithms?	iii. Current and historic ignition and propagation data; near-miss data	and propagation data; near-miss data	iii. Current and historic ignition and propagation data; near-miss data

Category B. Situational Awareness and Forecasting

	Avg cycle start maturity: 0.4	Avg current maturity: 0.4	Avg projected cycle end maturity: 0.4
	Capability 6. Weather	variables collected	
Capability maturity level based			
on Maturity Rubric (0 - 4)	Start of cycle: 0	By end of year 1 (current): 0	
	Responses to sur	vey questions	
	Survey questions and the utility	s responses are shown below	
Question	Start of cycle	By end of year 1 (current)	Planned state by end of cycle
		i. Wind data being collected is	
	i. Wind data being collected is insufficient to	insufficient to properly	i. Wind data being collected is
6a: What weather data is	properly understand wind related risks along	understand wind related risks	insufficient to properly understand wind
currently collected?	grid	along grid	related risks along grid
6b: How are measurements		i. Measurements not currently	
validated?	i. Measurements not currently validated	validated	i. Measurements not currently validated
6c: Are elements that cannot be			
reliably measured in real time			
being predicted (e.g., fuel moisture content)?	i. No	i. No	i. No
moisture content):	I. NO	I. NO	I. NO
6d: How many sources are being			
used to provide data on weather			
metrics being collected?	i. None	i. None	i. None



	Capability 7. Weath	ner data resolution	
Capability maturity level based on Maturity Rubric (0 - 4)	Start of cycle: 0	By end of year 1 (current): 0	
	Responses to su Survey questions and the utility		
Question	Start of cycle	By end of year 1 (current)	Planned state by end of cycle
a: How granular is the weather lata that is collected?	i. Weather data collected does not accurately reflect local weather conditions across grid infrastructure	i. Weather data collected does not accurately reflect local weather conditions across grid infrastructure	Weather data collected does not accurately reflect local weather conditions across grid infrastructure
b: How frequently is data gathered	i. Less frequently than hourly i. Less granular than regional, or no tool at	i. Less frequently than hourly i. Less granular than regional, or	i. Less frequently than hourly i. Less granular than regional, or no too
rocess to measure weather conditions?	i. Not automated	i. Not automated	i. Not automated
rathered rc: How granular is the tool? rd: How automated is the process to measure weather	i. Less granular than regional, or no tool at all	i. Less granular than regional, or no tool at all	i. Less granular than region at all



Capability 8. Weather forecasting ability				
Capability maturity level based on Maturity Rubric (0 - 4)	Start of cycle: 0	By end of year 1 (current): 0		
Responses to survey questions Survey questions and the utility's responses are shown below				
Question	Start of cycle	By end of year 1 (current)	Planned state by end of cycle	
8a: How sophisticated is the utility's weather forecasting capability?	i. No reliable independent weather forecasting ability	 i. No reliable independent weather forecasting ability 	i. No reliable independent weather forecasting ability	
8b: How far in advance can accurate forecasts be prepared?	i. Less than two weeks in advance	i. Less than two weeks in advance	i. Less than two weeks in advance	
8c: At what level of granularity can forecasts be prepared?	i. Less granular than regional, or no forecasts at all	i. Less granular than regional, or no forecasts at all	 i. Less granular than regional, or no forecasts at all 	
8d: How are results error-checked?	i. Results are not error checked	i. Results are not error checked	i. Results are not error checked	
8e: How automated is the forecast process?	i. Not automated	i. Not automated	i. Not automated	



	Capability 9. External sources used in weather forecasting			
Capability maturity level based on Maturity Rubric (0 - 4)	Start of cycle: 1	By end of year 1 (current): 1	Planned state by end of cycle: 1 (projected)	
	Responses to survey questions Survey questions and the utility's responses are shown below			
Question	Start of cycle	By end of year 1 (current)	Planned state by end of cycle	
9a: What source does the utility use for weather data?	ii. External data used where direct measurements from utility's own weather stations are not available	ii. External data used where direct measurements from utility's own weather stations are not available	ii. External data used where direct measurements from utility's own weather stations are not available	
9b: How is weather station data checked for errors?	i. Weather station data is not checked for errors	i. Weather station data is not checked for errors	i. Weather station data is not checked for errors	
9c: For what is weather data used?	i. Weather data is used to make decisions	i. Weather data is used to make decisions	i. Weather data is used to make decisions	



Capability maturity level based on Maturity Rubric (0 - 4)	Start of cycle: 1	By end of year 1 (current): 1	Planned state by end of cycle: 1 (projected)		
	Responses to survey questions Survey questions and the utility's responses are shown below				
Question	Start of cycle	By end of year 1 (current)	Planned state by end of cycle		
10 : Are there well-defined procedures for detecting ignitions along the grid?	ii. Yes	ii. Yes	ii. Yes		
10b: What equipment is used to detect ignitions?	iii. Well-defined equipment for detecting ignitions along grid, including remote detection equipment including cameras	iii. Well-defined equipment for detecting ignitions along grid, including remote detection equipment including cameras	iii. Well-defined equipment for detecting ignitions along grid, including remote detection equipment including cameras		
10 : How is information on detected ignitions reported?	iii. Procedure exists for notifying suppression forces and key stakeholders	iii. Procedure exists for notifying suppression forces and key stakeholders	iii. Procedure exists for notifying suppression forces and key stakeholders		
10d: What role does ignition detection software play in wildfire detection?	i. Ignition detection software not currently deployed	i. Ignition detection software not currently deployed	i. Ignition detection software not currently deployed		

OFFICE OF THE STATE OF THE STAT

Category C. Grid design and system hardening

Category C. Orla design and system nardening			
	Avg cycle start maturity: 2.2	Avg current maturity: 2.2	Avg projected cycle end maturity: 2.4
	Capability 11. Approach to priorit	tizing initiatives across territory	
Capability maturity level based on Maturity Rubric (0 - 4)	Start of cycle: 4	By end of year 1 (current): 4	Planned state by end of cycle: 4 (projected)
	Responses to survey questions and the utility		
Question	Start of cycle	By end of year 1 (current)	Planned state by end of cycle
11a: How are wildfire risk reduction initiatives prioritized?	v. Plan prioritizes wildfire risk reduction initiatives at the asset level based on i) risk modeling driven by local geography and climate/weather conditions, fuel loads and moisture content and topography ii) risk estimates across individual circuits, including estimates of actual consequence, and iii) taking power delivery uptime into account (e.g. reliability, PSPS, etc.)	v. Plan prioritizes wildfire risk reduction initiatives at the asset level based on i) risk modeling driven by local geography and climate/weather conditions, fuel loads and moisture content and topography ii) risk estimates across individual circuits, including estimates of actual consequence, and iii) taking power delivery uptime into account (e.g. reliability, PSPS, etc.)	v. Plan prioritizes wildfire risk reduction initiatives at the asset level based on i) risk modeling driven by local geography and climate/weather conditions, fuel loads and moisture content and topography ii) risk estimates across individual circuits, including estimates of actual consequence, and iii) taking power delivery uptime into account (e.g. reliability, PSPS, etc.)



By end of year 1 (current): Responses to survey questions Survey questions and the utility's responses are shown below By end of year 1 (current)	W
Survey questions and the utility's responses are shown below By end of year 1 (current)	
	Diamand state by and of mal-
	Planned state by end of cycle
gy exceeds design iii. Grid topology exceeds of designed based on accurate accurate accurate understanding of of utility ignition risk	ased on requirements, designed based on
i. No	i. No
i. Yes	i. Yes
iii. Yes, across the entire se the entire service area area	ervice iii. Yes, across the entire service area
	i. No i. Yes iii. Yes, across the entire se



Capability 13. Grid design for resiliency and minimizing PSPS			
Capability maturity level based on Maturity Rubric (0 - 4)	Start of cycle: 0	By end of year 1 (current): 0	
	•	o survey questions	
	Survey questions and the ut	tility's responses are shown below	
Question	Start of cycle	By end of year 1 (current)	Planned state by end of cycle
13a: What level of redundancy does the utility's transmission architecture have?	i. Many single points of failure	i. Many single points of failure	i. Many single points of failure
13b: What level of redundancy does the utility's distribution architecture have?	i. Many single points of failure	i. Many single points of failure	i. Many single points of failure
13c: What level of sectionalization does the utility's distribution architecture have?	i. Many single points of failure	i. Many single points of failure	i. Many single points of failure
13d: How does the utility consider egress points in its grid			
topology?	i. Does not consider	i. Does not consider	i. Does not consider



Capability 14. Risk-based grid hardening and cost efficiency					
Capability maturity level based on Maturity Rubric (0 - 4)	Start of cycle: 3	By end of year 1 (current): 3	Planned state by end of cycle: 3 (projected)		
	Responses to survey questions Survey questions and the utility's responses are shown below				
Question	Start of cycle	By end of year 1 (current)	Planned state by end of cycle		
14a: Does the utility have an understanding of the risk spend efficiency of hardening initiatives?	iii. Utility has an accurate understanding of the relative cost and effectiveness of different initiatives, tailored to the circumstances of different locations on its grid	iii. Utility has an accurate understanding of the relative cost and effectiveness of different initiatives, tailored to the circumstances of different locations on its grid	iii. Utility has an accurate understanding of the relative cost and effectiveness of different initiatives, tailored to the circumstances of different locations on its grid		
14b: At what level can estimates be prepared?	v. Asset-based	v. Asset-based	v. Asset-based		
14c: How frequently are estimates updated?	iii. Annually or more frequently	iii. Annually or more frequently	iii. Annually or more frequently		
14d: What grid hardening initiatives does the utility include within its evaluation? 14e: Can the utility evaluate risk	iv. All	iv. All	iv. All		
reduction synergies from combination of various initiatives?	ii. Yes	ii. Yes	ii. Yes		



Capability 15. Grid design and asset innovation			
Capability maturity level based	Charles of available 1	Du and of your 1 (assessed), 1	Planned state by end of cycle: 2
on Maturity Rubric (0 - 4)	Start of cycle: 1	By end of year 1 (current): 1	(projected)
	Responses to su Survey questions and the utility		
Question	Start of cycle	By end of year 1 (current)	Planned state by end of cycle
15 : How are new hardening solution initiatives evaluated?	ii. New initiatives evaluated based on installation into grid and measuring direct reduction in ignition events	ii. New initiatives evaluated based on installation into grid and measuring direct reduction in ignition events	iii. New initiatives evaluated based on installation into grid and measuring direct reduction in ignition events, and measuring reduction impact on nearmiss metrics
15b: Are results of pilot and commercial deployments, including project performance, project cost, geography, climate, vegetation etc. shared in sufficient detail to inform decision making at other			
utilities?	i. No	i. No	i. No
15 : Is performance of new initiatives independently			
audited?	i. No	i. No	i. No
1	i. No	i. No	i. No

OHICE OF THE SHAPE SHAPE

Category D. Asset management and inspections

	Avg cycle start maturity: 1.2	Avg current maturity: 1.2	Avg projected cycle end maturity: 1.2
	Capability 16. Asset inventory	and condition assessments	
Capability maturity level based on Maturity Rubric (0 - 4)	Start of cycle: 0	By end of year 1 (current): 0	
	Responses to sur Survey questions and the utility		
Question	Start of cycle	By end of year 1 (current)	Planned state by end of cycle
16a: What information is captured in the equipment inventory database?	iii. There is an accurate inventory of equipment that may contribute to wildfire risk, including age, state of wear, and expected lifecycle, including records of all inspections and repairs	iii. There is an accurate inventory of equipment that may contribute to wildfire risk, including age, state of wear, and expected lifecycle, including records of all inspections and repairs	v. There is an accurate inventory of equipment that may contribute to wildfire risk, including age, state of wear, and expected lifecycle, including records of all inspections and repairs and up-to-date work plans on expected future repairs and replacements wherein repairs and sensor outputs are independently audited
16: How frequently is the condition assessment updated?	ii. Annually	ii. Annually	ii. Annually
16c: Does all equipment in HFTD areas have the ability to detect and respond to malfunctions? 16: How granular is the inventory?	iv. Sensorized, continuous monitoring equipment is in place to determine the state of equipment and reliably detect incipient malfunctions likely to cause ignition, with the ability to de-activate electric lines and equipment exhibiting such failure iii. At the asset level	iv. Sensorized, continuous monitoring equipment is in place to determine the state of equipment and reliably detect incipient malfunctions likely to cause ignition, with the ability to de-activate electric lines and equipment exhibiting such failure iii. At the asset level	iv. Sensorized, continuous monitoring equipment is in place to determine the state of equipment and reliably detect incipient malfunctions likely to cause ignition, with the ability to de-activate electric lines and equipment exhibiting such failure iii. At the asset level



	Capability 17. Asset inspection cycle				
Capability maturity level based on Maturity Rubric (0 - 4)	Start of cycle: 1	By end of year 1 (current): 1	Planned state by end of cycle: 1 (projected)		
	Responses to survey questions Survey questions and the utility's responses are shown below				
Question	Start of cycle	By end of year 1 (current)	Planned state by end of cycle		
17a: How frequent are your patrol inspections?	iii. Above minimum regulatory requirements, with more frequent inspections for highest risk equipment	iii. Above minimum regulatory requirements, with more frequent inspections for highest risk equipment	iii. Above minimum regulatory requirements, with more frequent inspections for highest risk equipment		
17b: How are patrol inspections scheduled?	i. Based on annual or periodic schedules	i. Based on annual or periodic schedules	i. Based on annual or periodic schedules		
17c: What are the inputs to scheduling patrol inspections?	i. At least annually updated or verified static maps of equipment and environment	 i. At least annually updated or verified static maps of equipment and environment 	 i. At least annually updated or verified static maps of equipment and environment 		
17d: How frequent are detailed inspections?	iii. Above minimum regulatory requirements, with more frequent inspections for highest risk equipment	iii. Above minimum regulatory requirements, with more frequent inspections for highest risk equipment	iii. Above minimum regulatory requirements, with more frequent inspections for highest risk equipment		
17e: How are detailed inspections scheduled?	i. Based on annual or periodic schedules	i. Based on annual or periodic schedules	i. Based on annual or periodic schedules		
17f: What are the inputs to scheduling detailed inspections?	At least annually updated or verified static maps of equipment and environment	i. At least annually updated or verified static maps of equipment and environment	i. At least annually updated or verified static maps of equipment and environment		
17g: How frequent are your other inspections?	iii. Above minimum regulatory requirements, with more frequent inspections for highest risk equipment	iii. Above minimum regulatory requirements, with more frequent inspections for highest risk equipment	iii. Above minimum regulatory requirements, with more frequent inspections for highest risk equipment		
17h: How are other inspections scheduled?	i. Based on annual or periodic schedules	i. Based on annual or periodic schedules	i. Based on annual or periodic schedules		



		i. At least annually updated or	i. At least annually updated or verified
17i: What are the inputs to	i. At least annually updated or verified static	verified static maps of equipment	static maps of equipment and
scheduling other inspections?	maps of equipment and environment	and environment	environment

	Capability 18. Asset inspection effectiveness			
Capability maturity level based on Maturity Rubric (0 - 4)	Start of cycle: 1	By end of year 1 (current): 1	Planned state by end of cycle: 1 (projected)	
	Responses to su			
	Survey questions and the utility	's responses are shown below		
Question	Start of cycle	By end of year 1 (current)	Planned state by end of cycle	
18a: What items are captured within inspection procedures and checklists?	iii. Patrol, detailed, enhanced, and other inspection procedures and checklists include all items required by statute and regulations, and includes lines and equipment typically responsible for ignitions and near misses	iii. Patrol, detailed, enhanced, and other inspection procedures and checklists include all items required by statute and regulations, and includes lines and equipment typically responsible for ignitions and near misses	iii. Patrol, detailed, enhanced, and other inspection procedures and checklists include all items required by statute and regulations, and includes lines and equipment typically responsible for ignitions and near misses	
18b: How are procedures and checklists determined?	i. Based on statute and regulatory guidelines only	i. Based on statute and regulatory guidelines only	i. Based on statute and regulatory guidelines only	
18c: At what level of granularity are the depth of checklists, training, and procedures customized?	v. At the asset level	v. At the asset level	v. At the asset level	



Capability 19. Asset maintenance and repair				
Capability maturity level based on Maturity Rubric (0 - 4)	Start of cycle: 2	By end of year 1 (current): 2	Planned state by end of cycle: 2 (projected)	
Responses to survey questions Survey questions and the utility's responses are shown below				
Question Start of cycle By end of year 1 (current) Planned state by end of cycle				
19a: What level are electrical lines and equipment maintained at?	iii. Electrical lines and equipment maintained as required by regulation, and additional maintenance done in areas of grid at highest wildfire risk based on detailed risk mapping	iii. Electrical lines and equipment maintained as required by regulation, and additional maintenance done in areas of grid at highest wildfire risk based on detailed risk mapping	iii. Electrical lines and equipment maintained as required by regulation, and additional maintenance done in areas of grid at highest wildfire risk based on detailed risk mapping	
19b: How are service intervals set?	iv. None of the above	iv. None of the above	iv. None of the above	
19c: What do maintenance and repair procedures take into account?	iii. None of the above	iii. None of the above	iii. None of the above	



	Capability 20. QA/QC f	or asset management				
Capability maturity level based on Maturity Rubric (0 - 4)	Start of cycle: 2	By end of year 1 (current): 2	Planned state by end of cycle: 2 (projected)			
	Responses to survey questions Survey questions and the utility's responses are shown below					
Question	Start of cycle	By end of year 1 (current)	Planned state by end of cycle			
		, a a a , a , a , a , a , a , a , a , a				
		ii. Through an established and	ii. Through an established and			
	ii. Through an established and functioning	functioning audit process to	functioning audit process to manage			
20a: How is contractor activity	audit process to manage and confirm work	manage and confirm work	and confirm work completed by			
audited?	completed by subcontractors	completed by subcontractors	subcontractors			
20b: Do contractors follow the						
same processes and standards						
as utility's own employees?	ii. Yes	ii. Yes	ii. Yes			
20c: How frequently is QA/QC						
information used to identify						
deficiencies in quality of work						
performance and inspections						
performance?	iv. Regularly	iv. Regularly	iv. Regularly			
		iii. QA/QC information is used to	iv. QA/QC information is used to identify			
20d: How are work and	iii. QA/QC information is used to identify	identify systemic deficiencies in	systemic deficiencies in quality of work			
inspections that do not meet	systemic deficiencies in quality of work and	quality of work and inspections,	and inspections, grade individuals, and			
utility-prescribed standards	inspections, and recommend training based	and recommend training based	recommend specific pre-made and			
remediated? 20e: Are workforce	on weaknesses	on weaknesses	tested training based on weaknesses			
management software tools						
used to manage and confirm						
work completed by						
subcontractors?	ii. Yes	ii. Yes	ii. Yes			

Category E. Vegetation management and inspections

eategory 2. Vegetation management and inspections					
	Avg cycle start maturity: 0.3	Avg current maturity: 0.3	Avg projected cycle end maturity: 0.3		
	Capability 21. Vegetation invent	ory and condition assessments			
Capability maturity level based on Maturity Rubric (0 - 4)	Start of cycle: 0	By end of year 1 (current): 0			
	Responses to survey questions Survey questions and the utility's responses are shown below				
Question	Start of cycle	By end of year 1 (current)	Planned state by end of cycle		
21a: What information is captured in the inventory?	i. There is no vegetation inventory sufficient to determine vegetation clearances across the grid at the time of the last inspection	i. There is no vegetation inventory sufficient to determine vegetation clearances across the grid at the time of the last inspection	i. There is no vegetation inventory sufficient to determine vegetation clearances across the grid at the time of the last inspection		
21b: How frequently is inventory updated?	i. Never	i. Never	i. Never		
21c: Are inspections independently verified by third party experts?	i. No	i. No	i. No		
21d: How granular is the inventory?	iv. Asset-based	iv. Asset-based	iv. Asset-based		



	Capability 22. Vegetation inspection cycle				
Capability maturity level based on Maturity Rubric (0 - 4)	Start of cycle: 1	By end of year 1 (current): 1	Planned state by end of cycle: 1 (projected)		
	Responses to survey questions Survey questions and the utility's responses are shown below				
Question	Start of cycle	By end of year 1 (current)	Planned state by end of cycle		
22a: How frequent are all types of vegetation inspections?	ii. Consistent with minimum regulatory requirements	ii. Consistent with minimum regulatory requirements	ii. Consistent with minimum regulatory requirements		
22b: How are vegetation inspections scheduled?	i. Based on annual or periodic schedules	i. Based on annual or periodic schedules	i. Based on annual or periodic schedules		
22c: What are the inputs to scheduling vegetation inspections?	i. At least annually-updated static maps of vegetation and environment	i. At least annually-updated static maps of vegetation and environment	At least annually-updated static maps of vegetation and environment		
Transfer			20		



Capability 23. Vegetation inspection effectiveness				
Start of cycle: 1	By end of year 1 (current): 1	Planned state by end of cycle: 1 (projected)		
Responses to survey questions Survey questions and the utility's responses are shown below				
Start of cycle	By end of year 1 (current)	Planned state by end of cycle		
ii. Patrol, detailed, enhanced, and other inspection procedures and checklists include all items required by statute and regulations	ii. Patrol, detailed, enhanced, and other inspection procedures and checklists include all items required by statute and regulations	ii. Patrol, detailed, enhanced, and other inspection procedures and checklists include all items required by statute and regulations		
i. Based on statute and regulatory guidelines only	i. Based on statute and regulatory guidelines only	i. Based on statute and regulatory guidelines only		
v. At the asset level	v. At the asset level	v. At the asset level		
v. At the asset level	v. At the asset level	v. At the asset level		
	Responses to survey questions and the utility Start of cycle ii. Patrol, detailed, enhanced, and other inspection procedures and checklists include all items required by statute and regulations i. Based on statute and regulatory guidelines only	Responses to survey questions Survey questions and the utility's responses are shown below Start of cycle By end of year 1 (current): 1 By end of year 1 (current) ii. Patrol, detailed, enhanced, and other inspection procedures and checklists include all items required by statute and regulations i. Based on statute and regulatory guidelines only i. Based on statute and regulatory guidelines only		



	Capability 24. Vegetation	on grow-in mitigation			
Capability maturity level based on Maturity Rubric (0 - 4)	Start of cycle: 0	By end of year 1 (current): 0			
on Waturity Rubile (0 - 4)	· · · · · · · · · · · · · · · · · · ·	<u> </u>	1		
	Responses to survey questions Survey questions and the utility's responses are shown below				
Question	Start of cycle	By end of year 1 (current)	Planned state by end of cycle		
24a: How does utility clearance around lines and equipment perform relative to expected standards? 24b: Does utility meet or exceed minimum statutory or	iii. Utility exceeds minimum statutory and regulatory clearances around all lines and equipment	iii. Utility exceeds minimum statutory and regulatory clearances around all lines and equipment	iii. Utility exceeds minimum statutory and regulatory clearances around all lines and equipment		
regulatory clearances during all seasons?	ii. Yes	ii. Yes	ii. Yes		
24c: What modeling is used to guide clearances around lines and equipment?	iii. None of the above	iii. None of the above	iii. None of the above		
24d: What biological modeling is used to guide clearance around lines and equipment	iii. None of the above	iii. None of the above	iii. None of the above		
24e: Are community organizations engaged in setting local clearances and protocols?	i. No	i. No	i. No		
24f: Does the utility remove vegetation waste along its right of way across the entire grid?	i. No	i. No	i. No		
24g: How long after cutting vegetation does the utility remove vegetation waste along right of way?	i. Not at all	i. Not at all	i. Not at all		



24h: Does the utility work with local landowners to provide a cost-effective use for cutting			
vegetation?	i. No	i. No	i. No
24i: Does the utility work with partners to identify new costeffective uses for vegetation, taking into consideration environmental impacts and			
emissions of vegetation waste?	i. No	i. No	i. No

	Capability 25. Vegetat	ion fall-in mitigation			
Capability maturity level based on Maturity Rubric (0 - 4)	Start of cycle: 0	By end of year 1 (current): 0			
	Responses to survey questions Survey questions and the utility's responses are shown below				
Question	Start of cycle	By end of year 1 (current)	Planned state by end of cycle		
25a: Does the utility have a process for treating vegetation outside of right of ways?	i. Utility does not remove vegetation outside of right of way	i. Utility does not remove vegetation outside of right of way	i. Utility does not remove vegetation outside of right of way		
25b: How is potential vegetation that may pose a threat identified?	 i. No specific process in place to systematically identify trees likely to pose a risk 	i. No specific process in place to systematically identify trees likely to pose a risk	 i. No specific process in place to systematically identify trees likely to pose a risk 		
25c: Is vegetation removed with cooperation from the community?	i. No	i. No	i. No		
25d: Does the utility remove vegetation waste outside its right of way across the entire grid?	i. No	i. No	i. No		
25e: How long after cutting vegetation does the utility remove vegetation waste outside its right of way?	i. Not at all	i. Not at all	i. Not at all		



25f: Does the utility work with local landowners to provide a cost-effective use for cutting vegetation?	i. No	i. No	i. No	
25g: Does the utility work with partners to identify new costeffective uses for vegetation, taking into consideration environmental impacts and				
emissions of vegetation waste?	i. No	i. No	i. No	

	Capability 26. QA/QC for	vegetation management			
Capability maturity level based on Maturity Rubric (0 - 4)	Start of cycle: 0	By end of year 1 (current): 0			
	Responses to survey questions Survey questions and the utility's responses are shown below				
Question	Start of cycle	By end of year 1 (current)	Planned state by end of cycle		
26a: How is contractor and employee activity audited?	i. Lack of controls for auditing work completed, including inspections, for employees or subcontractors	 i. Lack of controls for auditing work completed, including inspections, for employees or subcontractors 	i. Lack of controls for auditing work completed, including inspections, for employees or subcontractors		
26b: Do contractors follow the same processes and standards as utility's own employees?	ii. Yes	ii. Yes	ii. Yes		
26c: How frequently is QA/QC information used to identify deficiencies in quality of work performance and inspections performance?	i. Never	i. Never	i. Never		
26d: How is work and inspections that do not meet	ii. QA/QC information is used to identify systemic deficiencies in quality of work and inspections	ii. QA/QC information is used to identify systemic deficiencies in quality of work and inspections	ii. QA/QC information is used to identify systemic deficiencies in quality of work and inspections		



utility-prescribed standards remediated?			
26e: Are workforce management software tools used to manage and confirm work completed by subcontractors?	i No	i Na	i Na
Subcontractors	i. No	i. No	i. No

Category F. Grid operations and protocols

	category 1. Ona operations and protocols			
	Avg cycle start maturity: 1.2	Avg current maturity: 1.2	Avg projected cycle end maturity: 1.	
	Capability 27. Protective eq	uipment and device settings		
Capability maturity level based on Maturity Rubric (0 - 4)	Start of cycle: 0	By end of year 1 (current): 0		
	•	urvey questions cy's responses are shown below		
Question	Start of cycle	By end of year 1 (current)	Planned state by end of cycle	
27a: How are grid elements adjusted during high threat weather conditions?	i. Utility does not make changes to adjustable equipment in response to high wildfire threat conditions	 i. Utility does not make changes to adjustable equipment in response to high wildfire threat conditions 	 i. Utility does not make changes to adjustable equipment in response to high wildfire threat conditions 	
27b: Is there an automated process for adjusting sensitivity of grid elements and evaluating effectiveness?	i. No automated process	i. No automated process	i. No automated process	
27c: Is there a predetermined protocol driven by fire conditions for adjusting sensitivity of grid elements?	i. No	i. No	i. No	
conditions for adjusting	i. No	i. No	i. No	



Capability 28. Incorporating ignition risk factors in grid control					
Capability maturity level based on Maturity Rubric (0 - 4)	Start of cycle: 1	By end of year 1 (current): 1	Planned state by end of cycle: 1 (projected)		
	Responses to survey questions				
Question	Survey questions and t	the utility's responses are shown below By end of year 1 (current)	Planned state by end of cycle		
28a: Does the utility have a clearly explained process for determining whether to operate the grid beyond current or voltage designs?	ii. Yes	ii. Yes	ii. Yes		
28b: Does the utility have systems in place to automatically track operation history including current, loads, and voltage throughout the grid					
at the circuit level? 28c: Does the utility use predictive modeling to estimate the expected life and make equipment maintenance, rebuild, or replacement decisions based on grid operating history, and is that model reviewed?	ii. Yes i. Modeling is not used	ii. Yes i. Modeling is not used	ii. Yes i. Modeling is not used		
28d: When does the utility operate the grid above rated voltage and current load?	iii. Never	iii. Never	iii. Never		



Capability 29. PSPS op. model and consequence mitigation			
Capability maturity level based			Planned state by end of cycle: 1
on Maturity Rubric (0 - 4)	Start of cycle: 1	By end of year 1 (current): 1	(projected)
	Responses to su	• •	
	Survey questions and the utility	•	
Question	Start of cycle	By end of year 1 (current)	Planned state by end of cycle
<u>.</u>	ii. PSPS event generally forecasted	ii. PSPS event generally forecasted	ii. PSPS event generally forecasted
29a: How effective is PSPS event	accurately with fewer than 50% of	accurately with fewer than 50% of	accurately with fewer than 50% of
forecasting?	predictions being false positives	predictions being false positives	predictions being false positives
		v. PSPS event are communicated	
	v. PSPS event are communicated to >99.9%	to >99.9% of affected customers	v. PSPS event are communicated to
29b: What share of customers	of affected customers and 100% of medical	and 100% of medical baseline	>99.9% of affected customers and 100%
are communicated to regarding	baseline customers in advance of PSPS	customers in advance of PSPS	of medical baseline customers in
forecasted PSPS events?	action	action	advance of PSPS action
29c: During PSPS events, what			
percent of customers complain?	iii. Less than 0.5%	iii. Less than 0.5%	iii. Less than 0.5%
29d: During PSPS events, does			
the utility's website go down?	i. No	i. No	i. No
29e: During PSPS events, what is			
the average downtime per			
customer?	v. Less than 0.1 hours	v. Less than 0.1 hours	v. Less than 0.1 hours
29f: Are specific resources			
provided to all affected			
customers to alleviate the			
impact of the power shutoff			
(e.g., providing backup			
generators, supplies, batteries, etc.)?	i. No	i. No	i. No
Etc.):	I. INU	I. INU	I. INU



Capability 30. Protocols for PSPS initiation					
Capability maturity level based on Maturity Rubric (0 - 4)	Start of cycle: 1	By end of year 1 (current): 1	Planned state by end of cycle: 1 (projected)		
	Responses to survey questions Survey questions and the utility's responses are shown below				
Question	Start of cycle	By end of year 1 (current)	Planned state by end of cycle		
30a: Does the utility have explicit thresholds for activating a PSPS?	iii. Utility has explicit policies and explanation for the thresholds above which PSPS is activated, but maintains grid in sufficiently low risk condition to not require any PSPS activity, though may de-energize specific circuits upon detection of damaged condition of electrical lines and equipment, or contact with foreign objects	iii. Utility has explicit policies and explanation for the thresholds above which PSPS is activated, but maintains grid in sufficiently low risk condition to not require any PSPS activity, though may deenergize specific circuits upon detection of damaged condition of electrical lines and equipment, or contact with foreign objects	iii. Utility has explicit policies and explanation for the thresholds above which PSPS is activated, but maintains grid in sufficiently low risk condition to not require any PSPS activity, though may de-energize specific circuits upon detection of damaged condition of electrical lines and equipment, or contact with foreign objects		
30b: Which of the following does the utility take into account when making PSPS decisions? Select all that apply	i. SME opinion		i. SME opinion		
30c: Under which circumstances does the utility de-energize circuits? Select all that apply.	i. Upon detection of damaged conditions of electric equipment ii. When circuit presents a safety risk to suppression or other personnel iii. When equipment has come into contact with foreign objects posing ignition risk	i. Upon detection of damaged conditions of electric equipment ii. When circuit presents a safety risk to suppression or other personnel iii. When equipment has come into contact with foreign objects posing ignition risk	i. Upon detection of damaged conditions of electric equipment ii. When circuit presents a safety risk to suppression or other personnel iii. When equipment has come into contact with foreign objects posing ignition risk		



30d: Given the condition of the				
grid, with what probability does				
the utility expect any large scale				
PSPS events affecting more than				
10,000 people to occur in the				
coming year?				

i. Less than 5 % - Grid is in sufficiently low risk condition that PSPS events will not be required, and the only circuits which may require de-energization have sufficient redundancy that energy supply to customers will not be disrupted i. Less than 5 % - Grid is in sufficiently low risk condition that PSPS events will not be required, and the only circuits which may require de-energization have sufficient redundancy that energy supply to customers will not be disrupted

i. Less than 5 % - Grid is in sufficiently low risk condition that PSPS events will not be required, and the only circuits which may require de-energization have sufficient redundancy that energy supply to customers will not be disrupted

Capability 31. Protocols for PSPS re-energization				
Capability maturity level based on Maturity Rubric (0 - 4)	Start of cycle: 4	By end of year 1 (current): 4	Planned state by end of cycle: 4 (projected)	
	Responses to survey questions Survey questions and the utility's responses are shown below			
Question	Start of cycle	By end of year 1 (current)	Planned state by end of cycle	
31a: Is there a process for inspecting de-energized sections of the grid prior to reenergization?	iii. Existing process for accurately inspecting de-energized sections of the grid prior to reenergization, augmented with sensors and aerial tools	iii. Existing process for accurately inspecting de-energized sections of the grid prior to reenergization, augmented with sensors and aerial tools	iii. Existing process for accurately inspecting de-energized sections of the grid prior to re-energization, augmented with sensors and aerial tools	
31b: How automated is the process for inspecting deenergized sections of the grid prior to re-energization?	iv. Primarily automated, minimal manual inputs	iv. Primarily automated, minimal manual inputs	iv. Primarily automated, minimal manual inputs	



31c: What is the average amount of time that it takes you to re-energize your grid from a PSPS once weather has subsided to below your do energiation.			
to below your de-energization threshold?	v. Within 8 hours	v. Within 8 hours	v. Within 8 hours
31d: What level of understanding of probability of ignitions after PSPS events does the utility have across the grid?	iii. Utility has accurate quantitative understanding of ignition risk following reenergization, by asset, validated by historical data and near misses	iii. Utility has accurate quantitative understanding of ignition risk following re- energization, by asset, validated by historical data and near misses	iii. Utility has accurate quantitative understanding of ignition risk following re-energization, by asset, validated by historical data and near misses
the utility have across the grid?	data and near misses	by historical data and near misses	historical data and near misses

Capability 32. Ignition prevention and suppression				
Capability maturity level based			Planned state by end of cycle: 3	
on Maturity Rubric (0 - 4)	Start of cycle: 0	By end of year 1 (current): 0	(projected)	
	Responses to survey questions			
	Survey questions and the utility	y's responses are shown below		
Question	Start of cycle	By end of year 1 (current)	Planned state by end of cycle	
32a: Does the utility have defined policies around the role of workers in suppressing ignitions?	i. Utility has no policies governing what crews' roles are in suppressing ignitions	 i. Utility has no policies governing what crews' roles are in suppressing ignitions 	iii. Utilities have explicit policies about the role of crews, including contractors and subcontractors, at the site of ignition	
32b: What training and tools are provided to workers in the field?	iv. All criteria in option (iii) met; In addition, communication tools function without cell reception and training by suppression professionals is provided	iv. All criteria in option (iii) met; In addition, communication tools function without cell reception and training by suppression professionals is provided	iv. All criteria in option (iii) met; In addition, communication tools function without cell reception and training by suppression professionals is provided	



32c: In the events where workers have encountered an ignition, have any Cal/OSHA reported injuries or fatalities occurred in in the last year?	i. No	i. No	i. No
32d: Does the utility provide training to other workers at other utilities and outside the utility industry on best practices to minimize, report and			
suppress ignitions?	i. No	i. No	i. No
-			

Category G. Data governance

541585. Y 51 5 414 8		<u> </u>	
	Avg cycle start maturity: 0.5	Avg current maturity: 0.5	Avg projected cycle end maturity: 1.3
	Capability 33. Data col	lection and curation	
Capability maturity level based on Maturity Rubric (0 - 4)	Start of cycle: 0	By end of year 1 (current): 0	Planned state by end of cycle: 2 (projected)
	Responses to sur Survey questions and the utility	• •	
Question	Start of cycle	By end of year 1 (current)	Planned state by end of cycle
33a: Does the utility have a centralized database of situational, operational, and risk data?	i. No	i. No	ii. Yes
33b: Is the utility able to use advanced analytics on its centralized database of situational, operational, and risk data to make operational and investment decisions?	i. No	i. No	iii. Yes, for both short term and long-
33c: Does the utility collect data from all sensored portions of electric lines, equipment,	1. INU	1. NO	term decision making
weather stations, etc.? 33d: Is the utility's database of situational, operational, and risk data able to ingest and share data using real-time API protocols with a wide variety of	ii. Yes	ii. Yes	ii. Yes
stakeholders?	i. No	i. No	i. No



33e: Does the utility ident highest priority additional	l data			
sources to improve decisi	on			
making?	i. No	i. No	i. No	
33f: Does the utility share	e best			
practices for database				
management and use wit	h other			
utilities in California and				
beyond?	i. No	i. No	i. No	

Capability 34. Data transparency and analytics				
Capability maturity level based on Maturity Rubric (0 - 4)	Start of cycle: 0	By end of year 1 (current): 0	Planned state by end of cycle: 1 (projected)	
	Responses to sur Survey questions and the utility	· ·		
Question	Start of cycle	By end of year 1 (current)	Planned state by end of cycle	
34a: Is there a single document cataloguing all fire-related data and algorithms, analyses, and data processes?	i. No	i. No	ii. Yes	
34b: Is there an explanation of the sources, cleaning processes, and assumptions made in the single document catalog?	i. No	i. No	ii. Yes	
34c: Are all analyses, algorithms, and data processing explained and documented?	i. Analyses, algorithms, and data processing are not documented	i. Analyses, algorithms, and data processing are not documented	ii. Analyses, algorithms, and data processing are documented	
34d: Is there a system for sharing data in real time across multiple levels of permissions?	i. No system capable of sharing data in real time across multiple levels of permissions	 i. No system capable of sharing data in real time across multiple levels of permissions 	 i. No system capable of sharing data in real time across multiple levels of permissions 	



34e: Are the most relevant			
wildfire related data algorithms	iii. Yes, disclosed publicly in WMP upon	iii. Yes, disclosed publicly in WMP	iii. Yes, disclosed publicly in WMP upon
disclosed?	request	upon request	request

Capability 35. Near-miss tracking				
Capability maturity level based on Maturity Rubric (0 - 4)	Start of cycle: 1	By end of year 1 (current): 1	Planned state by end of cycle: 1 (projected)	
	·	urvey questions y's responses are shown below		
Question	Start of cycle	By end of year 1 (current)	Planned state by end of cycle	
35a: Does the utility track near miss data for all near misses with wildfire ignition potential?	ii. Yes	ii. Yes	ii. Yes	
35b: Based on near miss data captured, is the utility able to simulate wildfire potential given an ignition based on event characteristics, fuel loads, and moisture?	i. No	i. No	i. No	
35c: Does the utility capture data related to the specific mode of failure when capturing near-miss data?	ii. Yes	ii. Yes	ii. Yes	
35d: Is the utility able to predict the probability of a near miss in causing an ignition based on a set of event characteristics?	i. No	i. No	i. No	
35e: Does the utility use data from near misses to change grid operation protocols in real time?	i. No	i. No	i. No	



	Capability 36. Data sharing with research community				
Capability maturity level based on Maturity Rubric (0 - 4)	Start of cycle: 1	By end of year 1 (current): 1	Planned state by end of cycle: 1 (projected)		
	Responses to sur Survey questions and the utility	• •			
Question	Start of cycle	By end of year 1 (current)	Planned state by end of cycle		
36a: Does the utility make disclosures and share data?	ii. Utility makes required disclosures, but does not share data beyond what is required	ii. Utility makes required disclosures, but does not share data beyond what is required	ii. Utility makes required disclosures, but does not share data beyond what is required		
36b: Does the utility in engage in research?	i. Utility does not participate in collaborative research	i. Utility does not participate in collaborative research	i. Utility does not participate in collaborative research		
36c: What subjects does utility research address?	iii. None of the above	iii. None of the above	iii. None of the above		
36d: Does the utility promote best practices based on latest independent scientific and operational research?	i. No	i. No	i. No		
operational research:	I. NO	1. NO	1. INC		



Category H. Resource allocation methodology

0 /		T	
	Avg cycle start maturity: 0	Avg current maturity: 0	Avg projected cycle end maturity: 0
	Capability 37. Scenario analys	is across different risk levels	
Capability maturity level based			
on Maturity Rubric (0 - 4)	Start of cycle: 0	By end of year 1 (current): 0	
	Responses to sur Survey questions and the utility		
Question	Start of cycle	By end of year 1 (current)	Planned state by end of cycle
37a: For what risk scenarios is the utility able to provide projected cost and total risk reduction potential? 37b: For what level of	i. Utility does not project proposed initiatives or costs across different levels of risk scenarios	i. Utility does not project proposed initiatives or costs across different levels of risk scenarios	i. Utility does not project proposed initiatives or costs across different levels of risk scenarios
granularity is the utility able to provide projections for each scenario?	0		0 0
37c: Does the utility include a long term (e.g., 6-10 year) risk estimate taking into account macro factors (climate change, etc.) as well as planned risk reduction initiatives in its scenarios?	i. No	i. No	i. No
37d: Does the utility provide an estimate of impact on reliability factors in its scenarios?	ii. Yes	ii. Yes	ii. Yes



	Capability 38. Presentation of relative r	isk spend efficiency for portfolio of in	itiatives
Capability maturity level based on Maturity Rubric (0 - 4)	Start of cycle: 0	By end of year 1 (current): 0	
	• • • • • • • • • • • • • • • • • • •	o survey questions ility's responses are shown below	
Question	Start of cycle	By end of year 1 (current)	Planned state by end of cycle
88a: Does the utility present accurate qualitative rankings for its initiatives by risk spend			
efficiency? 88b: What initiatives are captured in the ranking of risk	i. No	i. No	i. No
spend efficiency? 88c: Does the utility include igures for present value cost and project risk reduction mpact of each initiative, clearly documenting all assumptions e.g. useful life, discount rate,	iv. None of the above	iv. None of the above	iv. None of the above
etc.)?	i. No	i. No	i. No
88d: Does the utility provide an explanation of their investment neach particular initiative?	ii. Yes, including the expected overall reduction in risk	ii. Yes, including the expected overall reduction in risk	ii. Yes, including the expected overall reduction in risk
88e: At what level of granularity sthe utility able to provide risk efficiency figures?		0	0



Ca _l	pability 39. Process for determining risk spend	efficiency of vegetation managemen	t initiatives	
Capability maturity level based				
on Maturity Rubric (0 - 4)	Start of cycle: 0	By end of year 1 (current): 0		
	Responses to su	rvey questions		
	Survey questions and the utility	's responses are shown below		
Question	Start of cycle	By end of year 1 (current)	Planned state by end of cycle	
	i. Utility has no clear understanding of the	i. Utility has no clear understanding of the relative risk spend efficiency of various	i. Utility has no clear understanding of	:
39a: How accurate of a risk spend efficiency calculation can the utility provide?	relative risk spend efficiency of various clearances and types of vegetation management initiatives	clearances and types of vegetation management initiatives	the relative risk spend efficiency of various clearances and types of vegetation management initiatives	
39b: At what level can estimates be prepared?	0	0		0
39c: How frequently are estimates updated?	i. Never	i. Never	i. Never	
39d: What vegetation management initiatives does the utility include within its				
evaluation? 39e: Can the utility evaluate risk	i. None	i. None	i. None	
reduction synergies from combination of various				
initiatives?	i. No	i. No	i. No	



	Capability 40. Process for determining risk spe	nd efficiency of system hardening in	itiatives
Capability maturity level based on Maturity Rubric (0 - 4)	Start of cycle: 0	By end of year 1 (current): 0	
	Responses to sur	· ·	
	Survey questions and the utility	's responses are shown below	
Question	Start of cycle	By end of year 1 (current)	Planned state by end of cycle
40a: How accurate of a risk spend efficiency calculation can the utility provide?	ii. Utility has accurate relative understanding of cost and effectiveness to produce a reliable risk spend efficiency estimate	ii. Utility has accurate relative understanding of cost and effectiveness to produce a reliable risk spend efficiency estimate	ii. Utility has accurate relative understanding of cost and effectiveness to produce a reliable risk spend efficiency estimate
40b: At what level can estimates be prepared?	0	0	0
40c: How frequently are estimates updated?	ii. Less frequently than annually	ii. Less frequently than annually	iii. Annually or more frequently
40d: What grid hardening initiatives are included in the utility risk spend efficiency analysis?	i. None	i. None	i. None
40e: Can the utility evaluate risk reduction effects from the combination of various			
initiatives?	ii. Yes	ii. Yes	ii. Yes



	Capability 41. Portfolio-wide init	tiative allocation methodology	
Capability maturity level based			
on Maturity Rubric (0 - 4)	Start of cycle: 0	By end of year 1 (current): 0	
	Responses to su	rvey questions	
	Survey questions and the utility	's responses are shown below	
Question	Start of cycle	By end of year 1 (current)	Planned state by end of cycle
41a: To what extent does the utility allocate capital to initiatives based on risk-spend efficiency (RSE)?	i. Utility does not base capital allocation on RSE	i. Utility does not base capital allocation on RSE	i. Utility does not base capital allocation on RSE
41b: What information does the utility take into account when generating RSE estimates?	ii. Specific information by initiative, including state of equipment and location where initiative will be implemented	ii. Specific information by initiative, including state of equipment and location where initiative will be implemented	ii. Specific information by initiative, including state of equipment and location where initiative will be implemented
41c: How does the utility verify RSE estimates?	i. Utility does not verify RSE estimates	i. Utility does not verify RSE estimates	i. Utility does not verify RSE estimates
41d: Does the utility take into consideration impact on safety, reliability, and other priorities when making spending decisions?	ii. Yes	ii. Yes	ii. Yes



	Capability 42. Portfolio-wide inno	ovation in new wildfire initiatives		
Capability maturity level based on Maturity Rubric (0 - 4)	Start of cycle: 0	By end of year 1 (current): 0		
	Responses to su Survey questions and the utilit			
Question	Start of cycle	By end of year 1 (current)	Planned state by end of cycle	
42a: How does the utility develop and evaluate the efficacy of new wildfire initiatives?	i. No program in place	i. No program in place	i. No program in place	
42b: How does the utility develop and evaluate the risk spend efficiency of new wildfire initiatives?	i. No program in place	i. No program in place	i. No program in place	
42c: At what level of granularity does the utility measure the efficacy of new wildfire initiatives?	n No program in place		0	0
42d: Are the reviews of innovative initiatives audited by independent parties?	i. No	i. No	i. No	
42e: Does the utility share the findings of its evaluation of innovative initiatives with other utilities, academia, and the general public?	i. No	i. No	i. No	

Category I. Emergency planning and preparedness

	The planting area prepared		
	Avg cycle start maturity: 1.2	Avg current maturity: 1.2	Avg projected cycle end maturity: 2.2
	Capability 43. Wildfire plan integrated v	with overall disaster/ emergency pla	ın
Capability maturity level based on Maturity Rubric (0 - 4)	Start of cycle: 0	By end of year 1 (current): 0	Planned state by end of cycle: 3 (projected)
	Responses to sur Survey questions and the utility		
Question	Start of cycle	By end of year 1 (current)	Planned state by end of cycle
43a: Is the wildfire plan integrated with overall disaster and emergency plans?	iii. Wildfire plan is an integrated component of overall plan	iii. Wildfire plan is an integrated component of overall plan	iii. Wildfire plan is an integrated component of overall plan
43b: Does the utility run drills to audit the viability and execution of its wildfire plans? 43c: Is the impact of confounding events or multiple	i. No	i. No	ii. Yes
simultaneous disasters considered in the planning process?	i. No	i. No	ii. Yes
43d: Is the plan integrated with disaster and emergency preparedness plans of other relevant stakeholders (e.g., CAL FIRE, Fire Safe Councils, etc.)?	i. No	i. No	ii. Yes
43e: Does the utility take a leading role in planning, coordinating, and integrating plans across stakeholders?	i. No	i. No	i. No



	Capability 44. Plan to restore serv	rice after wildfire related outage			
Capability maturity level based on Maturity Rubric (0 - 4)	Start of cycle: 3	By end of year 1 (current): 3	Planned state by end of cycle: 3 (projected)		
	Responses to survey questions Survey questions and the utility's responses are shown below				
Question	Start of cycle	By end of year 1 (current)	Planned state by end of cycle		
44a: Are there detailed and actionable procedures in place to restore service after a wildfire related outage?	ii. Yes	ii. Yes	ii. Yes		
44b: Are employee and subcontractor crews trained in, and aware of, plans?	ii. Yes	ii. Yes	ii. Yes		
44c: To what level are procedures to restore service after a wildfire-related outage customized?	0	0	0		
44d: Is the customized procedure to restore service based on topography, vegetation, and community needs?	i. No	i. No	i. No		
44e: Is there an inventory of high risk spend efficiency resources available for repairs?	ii. Yes	ii. Yes	ii. Yes		
44f: Is the wildfire plan integrated with overall disaster and emergency plans?	iii. Wildfire plan is an integrated component of overall plan	iii. Wildfire plan is an integrated component of overall plan	iii. Wildfire plan is an integrated component of overall plan		



	Capability 45. Emergency community engagement during and after wildfire					
Capability maturity level based on Maturity Rubric (0 - 4)	Start of cycle: 1	By end of year 1 (current): 1	Planned state by end of cycle: 1 (projected)			
	Responses to survey questions Survey questions and the utility's responses are shown below					
Question	Start of cycle	By end of year 1 (current)	Planned state by end of cycle			
45a: Does the utility provide clear and substantially complete communication of available information relevant to affected						
customers?	ii. Yes	ii. Yes	ii. Yes			
45b: What percent of affected customers receive complete details of available information?	v. >99.9% of medical baseline customers	v. >99.9% of medical baseline customers	v. >99.9% of medical baseline customers			
45c: What percent of affected medical baseline customers receive complete details of available information?	v. >99.9% of medical baseline customers	v. >99.9% of medical baseline customers	v. >99.9% of medical baseline customers			
45d: How does the utility assist where helpful with communication of information related to power outages to customers?	iii. None of the above	iii. None of the above	iii. None of the above			
45e: How does the utility with engage other emergency management agencies during emergency situations?	ii. Utility engages with other agencies in an ad hoc manner	ii. Utility engages with other agencies in an ad hoc manner	iii. Utility has detailed and actionable established protocols for engaging with emergency management organizations			
45f: Does the utility communicate and coordinate resources to communities during emergencies (e.g.,	i. No	i. No	i. No			



shelters, supplies, transportation etc.)?		
transportation etc.)?		

	Capability 46. Protocols in p	lace to learn from wildfire events	
Capability maturity level based on Maturity Rubric (0 - 4)	Start of cycle: 2	By end of year 1 (current): 2	Planned state by end of cycle: 4 (projected)
		o survey questions ility's responses are shown below	-
Question	Start of cycle	By end of year 1 (current)	Planned state by end of cycle
46a: Is there a protocol in place to record the outcome of emergency events and to clearly and actionably document learnings and potential process improvements?	ii. Yes	ii. Yes	ii. Yes
46b: Is there a defined process and staff responsible for incorporating learnings into emergency plan?	ii. Yes	ii. Yes	ii. Yes
46c: Once updated based on learnings and improvements, is the updated plan tested using "dry runs" to confirm its effectiveness?	i. No	i. No	ii. Yes



46d: Is there a defined process
to solicit input from a variety of
other stakeholders and
incorporate learnings from
other stakeholders into the
emergency plan?

i. No
ii. Yes

	Capability 47. Processes for continuous	improvement after wildfire and PSP	S		
Capability maturity level based on Maturity Rubric (0 - 4)	Start of cycle: 0	By end of year 1 (current): 0			
	Responses to survey questions Survey questions and the utility's responses are shown below				
Question	Start of cycle	By end of year 1 (current)	Planned state by end of cycle		
47a: Does the utility conduct an evaluation or debrief process after a wildfire?	i. No	i. No	i. No		
47b: Does the utility conduct a customer survey and utilize partners to disseminate requests for stakeholder		-	-		
engagement?	i. No	i. No	i. No		
47c: In what other activities does the utility engage?	i. None	i. None	i. None		
47d: Does the utility share with partners findings about what can be improved?	i. No	i. No	ii. Yes		
47e: Are feedback and recommendations on potential improvements made public?	i. No	i. No	ii. Yes		



_			
47f: Does the utility conduct			
proactive outreach to local			
agencies and organizations to			
solicit additional feedback on			
what can be improved?	i. No	i. No	ii. Yes
47g: Does the utility have a clear			
plan for post-event listening and			
incorporating lessons learned			
from all stakeholders?	i. No	i. No	ii. Yes
47h: Does the utility track the			
implementation of			
recommendations and report			
upon their impact?	i. No	i. No	ii. Yes
47i: Does the utility have a			
process to conduct reviews after			
wildfires in other the territory of			
other utilities and states to			
identify and address areas of			
improvement?	i. No	i. No	ii. Yes

Category J. Stakeholder cooperation and community engagement

	Avg cycle start maturity: 0.4	Avg current maturity: 0.4	Avg projected cycle end maturity: 1.8	
	Capability 48. Cooperation and best p	practice sharing with other utilities		
Capability maturity level based on Maturity Rubric (0 - 4)	Start of cycle: 0	By end of year 1 (current): 0	Planned state by end of cycle: 4 (projected)	
	Responses to survey questions Survey questions and the utility's responses are shown below			
Question	Start of cycle	By end of year 1 (current)	Planned state by end of cycle	
48a: Does the utility actively work to identify best practices from other utilities through a clearly defined operational process?	i. No	i. No	ii. Yes, from other California utilities	
48b: Does the utility successfully adopt and implement best practices identified from other utilities?	ii. Yes	ii. Yes	ii. Yes	
48c: Does the utility seek to share best practices and lessons learned in a consistent format?	i. No	i. No	ii. Yes	
48d: Does the utility share best practices and lessons via a consistent and predictable set of venues/media?	i. No	i. No	ii. Yes	
48e: Does the utility participate in annual benchmarking exercises with other utilities to find areas for improvement?	i. No	i. No	ii. Yes	



48f: Has the utility implemented
a defined process for testing
lessons learned from other
utilities to ensure local
applicability?

i. No
i. No
ii. Yes

	Capability 49. Engagement with community	ies on utility wildfire mitigation initia	atives
Capability maturity level based on Maturity Rubric (0 - 4)	Start of cycle: 0	By end of year 1 (current): 0	Planned state by end of cycle: 3 (projected)
	Responses to su	• •	
Question	Survey questions and the utility Start of cycle	By end of year 1 (current)	Planned state by end of cycle
49a: Does the utility have a clear and actionable plan to develop or maintain a collaborative relationship with local	Start or cycle	by end of year I (current)	Trainied state by end of cycle
communities? 49b: Are there communities in HFTD areas where meaningful resistance is expected in response to efforts to mitigate fire risk (e.g. vegetation	i. No	i. No	ii. Yes
clearance)? 49c: What percent of landowners are non-compliant with utility initiatives (e.g.,	i. No	i. No	i. No
vegetation management)? 49d: What percent of landowners complain about utility initiatives (e.g., vegetation	v. Less than 0.5%	v. Less than 0.5%	v. Less than 0.5%
management)?	iv. Less than 1 %	iv. Less than 1 %	iv. Less than 1 %



49e: Does the utility have a demonstratively cooperative relationship with communities containing >90% of the population in HFTD areas (e.g. by being recognized by other agencies as having a cooperative relationship with those communities in HFTD areas)? i. No i. No i. No 49f: Does utility have records of landowners throughout communities containing >90% of the population in HFTD areas reaching out to notify of risks, dangers or issues in the past year? i. No i. No i. No

	Capability 50. Engagement wi	th LEP and AFN populations	
Capability maturity level based on Maturity Rubric (0 - 4)	Start of cycle: 0	By end of year 1 (current): 0	
	Responses to su Survey questions and the utility	• •	
Question	Start of cycle	By end of year 1 (current)	Planned state by end of cycle
50a: Can the utility provide a plan to partner with organizations representing Limited English Proficiency (LEP) and Access & Functional Needs (AFN) communities?	i. No	i. No	i. No



50b: Can the utility outline how			
these partnerships create			
pathways for implementing			
suggested activities to address			
the needs of these			
communities?	i. No	i. No	i. No
50c: Can the utility point to clear			
examples of how those			
relationships have driven the			
utility's ability to interact with			
and prepare LEP & AFN			
communities for wildfire			
mitigation activities?	i. No	i. No	i. No
50d: Does the utility have a			
specific annually-updated action			
plan further reduce wildfire and			
PSPS risk to LEP & AFN			
communities?	i. No	i. No	i. No

	Capability 51. Collaboration with	emergency response agencies	
Capability maturity level based on Maturity Rubric (0 - 4)	Start of cycle: 2	By end of year 1 (current): 2	Planned state by end of cycle: 2 (projected)
Responses to survey questions Survey questions and the utility's responses are shown below			
Question	Start of cycle	By end of year 1 (current)	Planned state by end of cycle
51a: What is the cooperative model between the utility and suppression agencies?	iii. Utility cooperates with suppression agencies by working cooperatively with them to detect ignitions, in addition to notifying them of ignitions as needed	iii. Utility cooperates with suppression agencies by working cooperatively with them to detect ignitions, in addition to notifying them of ignitions as needed	iii. Utility cooperates with suppression agencies by working cooperatively with them to detect ignitions, in addition to notifying them of ignitions as needed



51b: In what areas is the utility cooperating with suppression agencies	iii. Throughout utility service areas	ii. All areas under utility control	ii. All areas under utility control
51c: Does the utility accurately predict and communicate the forecasted fire propagation path using available analytics			
resources and weather data? 51d: Does the utility communicate fire paths to the	i. No	i. No	i. No
•	i. No	i. No	i. No
51e: Does the utility work to assist suppression crews			
	ii. Yes	ii. Yes	ii. Yes

Capability 52. Collaboration on wildfire mitigation planning with stakeholders									
Capability maturity level based									
on Maturity Rubric (0 - 4)	Start of cycle: 0	By end of year 1 (current): 0							
Responses to survey questions									
Survey questions and the utility's responses are shown below									
Question	Start of cycle	By end of year 1 (current)	Planned state by end of cycle						
52a: Where does the utility									
conduct substantial fuel		i. Utility does not conduct fuel	i. Utility does not conduct fuel						
management?	i. Utility does not conduct fuel management	management	management						
52b: Does the utility engage with other stakeholders as part of its fuel management efforts?	i. Utility does not coordinate with broader fuel management efforts by other stakeholders	i. Utility does not coordinate with broader fuel management efforts by other stakeholders	i. Utility does not coordinate with broader fuel management efforts by other stakeholders						



12.1.4. TBC: Numerical maturity summary

Please reference the Guidance Resolution for the Maturity Rubric and for necessary context to interpret the levels shown below. All levels are based solely on the Maturity Rubric and on TBC's responses to the Utility Wildfire Mitigation Maturity Survey ("Survey").

Start: Score reported in February 2020; **Current:** Score reported in February 2021; **End:** Score reported in February 2021 projected for February 2023

0 1 2 3 4



Category	Capability 1	Capability 2	Capability 3	Capability 4	Capability 5	Capability 6
A. Risk Assessment and Mapping	1. Climate scenario modeli	ng 2. Ignition risk estimation	Estimation of wildfire consequences for communities	4. Estimation of wildfire and PSPS risk-reduction impact	5. Risk maps and simulation algorithms	
	Start: 1 Current: 1 End	Start: 0 Current: 0 End: 0	Start: 0 Current: 0 End: 0	Start: 1 Current: 1 End: 3	Start: 0 Current: 0 End: 3	
B. Situational Awareness and Forecasting	6. Weather variables collec	ted 7. Weather data resolution	8. Weather forecasting ability	External sources used in weather forecasting	10. Wildfire detection processes and capabilities	
	Start: 0 Current: 0 End	d: 0 Start: 0 Current: 0 End: 0	Start: 0 Current: 0 End: 0	Start: 1 Current: 1 End: 1	Start: 1 Current: 1 End: 1	
C. Grid design and system hardening	11. Approach to prioritizing initiatives across territory	g 12. Grid design for minimizing ignition risk	13. Grid design for resiliency and minimizing PSPS	14. Risk-based grid hardening and cost efficiency	15. Grid design and asset innovation	
	Start: 4 Current: 4 End	d: 4 Start: 3 Current: 3 End: 3	Start: 0 Current: 0 End: 0	Start: 3 Current: 3 End: 3	Start: 1 Current: 1 End: 2	
inspections	16. Asset inventory and condition assessments	17. Asset inspection cycle	18. Asset inspection effectiveness	19. Asset maintenance and repair	20. QA/QC for asset management	
	Start: 0 Current: 0 End	Start: 1 Current: 1 End: 1	Start: 1 Current: 1 End: 1	Start: 2 Current: 2 End: 2	Start: 2 Current: 2 End: 2	
E. Vegetation management and inspections	21. Vegetation inventory a condition assessments	nd 22. Vegetation inspection cycle	23. Vegetation inspection effectiveness	24. Vegetation grow-in mitigation	25. Vegetation fall-in mitigation	26. QA/QC for vegetation management
	Start: 0 Current: 0 End	Start: 1 Current: 1 End: 1	Start: 1 Current: 1 End: 1	Start: 0 Current: 0 End: 0	Start: 0 Current: 0 End: 0	Start: 0 Current: 0 End: 0
F. Grid operations and protocols	27. Protective equipment a device settings	and 28. Incorporating ignition risk factors in grid control	29. PSPS op. model and consequence mitigation	30. Protocols for PSPS initiation	31. Protocols for PSPS re- energization	32. Ignition prevention and suppression
	Start: 0 Current: 0 End	Start: 1 Current: 1 End: 1	Start: 1 Current: 1 End: 1	Start: 1 Current: 1 End: 1	Start: 4 Current: 4 End: 4	Start: 0 Current: 0 End: 3
G. Data governance	33. Data collection and curation	34. Data transparency and analytics	35. Near-miss tracking	36. Data sharing with research community		
	Start: 0 Current: 0 End	d: 2 Start: 0 Current: 0 End: 1	Start: 1 Current: 1 End: 1	Start: 1 Current: 1 End: 1		
H. Resource allocation methodology	37. Scenario analysis acros different risk levels	s 38. Presentation of relative risk spend efficiency for portfolio of initiatives	39. Process for determining risk spend efficiency of vegetation management initiatives	40. Process for determining risk spend efficiency of system hardening initiatives	41. Portfolio-wide initiative allocation methodology	42. Portfolio-wide innovation in new wildfire initiatives
	Start: 0 Current: 0 End	d: 0 Start: 0 Current: 0 End: 0	Start: 0 Current: 0 End: 0	Start: 0 Current: 0 End: 0	Start: 0 Current: 0 End: 0	Start: 0 Current: 0 End: 0
I. Emergency planning and preparedness	43. Wildfire plan integrated with overall disaster/ emergency plan	d 44. Plan to restore service after wildfire related outage	45. Emergency community engagement during and after wildfire	46. Protocols in place to learn from wildfire events	47. Processes for continuous improvement after wildfire and PSPS	
	Start: 0 Current: 0 End	d: 3 Start: 3 Current: 3 End: 3	Start: 1 Current: 1 End: 1	Start: 2 Current: 2 End: 4	Start: 0 Current: 0 End: 0	
J. Stakeholder cooperation and community engagement	utilities	mitigation initiatives		51. Collaboration with emergency response agencies	stakeholders	,
	Start: 0 Current: 0 End	d: 4 Start: 0 Current: 0 End: 3	Start: 0 Current: 0 End: 0	Start: 2 Current: 2 End: 2	Start: 0 Current: 0 End: 0	